ELincoln PRODUCTS

FAUCETS

SECTION 10





Single Handle American Standard® Jocelyn™

Washerless 40mm ceramic disc cartridge. 8" centerset. Metal lever handle. Long swivel spout. 1.8 GPM maximum flow rate at 60 PSI. CAL Green compliant. ADA compliant. Lifetime warranty.

| STOCK# | PACK CASE | DESCRIPTION | MFR# | UPC# |
|--------|-----------|-------------------------------------|--------------|--------------|
| 060500 | 1 | 3-HOLE LESS SIDE SPRAY CHROME | 9316.000.002 | 012611483509 |
| 060503 | 1 | 4-HOLE W/MATCHING SIDE SPRAY CHROME | 9316.001.002 | 012611483523 |

Delta® Classic

Diamond coated ceramic cartridge. 8" centerset. Metal lever handle. Spout swings 180 degrees. 1.8 GPM maximum flow rate at 60 PSI. CAL Green compliant. ADA compliant. Lifetime warranty.

| STOCK# | PACK | CASE | DESCRIPTION | ИFR# | UPC# |
|--------|------|------|--|--------|--------------|
| 062107 | 3 | 72 | 3-HOLE W/MATCHING SPRAY ON DECK CHROME | 300DST | 034449593366 |
| 062100 | 1 | 3 | 3-HOLE LESS SIDE SPRAY CHROME | 100DST | 034449593335 |
| | | | | | |
| 062108 | 1 | 3 | 4-HOLE W/MATCHING SIDE SPRAY CHROME | 400DST | 034449593373 |

Delta[®] Collins[™]

Diamond coated ceramic cartridge. 8" centerset. Metal lever handle. Spout swings 180 degrees. 1.8 GPM maximum flow rate at 60 PSI. CAL Green compliant. ADA compliant. Lifetime warranty.

| STOCK# | PACK | CASE | DESCRIPTION | MFR# | UPC# |
|--------|------|------|--|----------|--------------|
| 062103 | 1 | 3 | 3-HOLE LESS SIDE SPRAY STAINLESS STEEL | 140SSDST | 034449587099 |
| 062104 | 1 | 3 | 4-HOLE W/MATCHING SIDE SPRAY CHROME | 440DST | 034449587952 |

Kingston Brass® Wyndham

Ball pattern washerless cartridge. 3-Hole installation. 8" centerset. Metal loop lever handle. 1.8 GPM flow rate at 60 PSI. CAL Green compliant. ADA compliant. 10-Year limited warranty.

| STOCK# | PACK | CASE | DESCRIPTION | MFR# | UPC# |
|--------|------|------|----------------------------|-------|--------------|
| 068100 | 1 | 6 | BLACK SPRAY ON DECK CHROME | KB563 | 663370137235 |
| 068090 | 1 | 6 | LESS SIDE SPRAY CHROME | KB561 | 663370137228 |

Kohler® Forté®

Ceramic disc cartridge. 4-Hole installation. 8" centerset. Metal lever handle. Temperature memory. Hightemperature limit setting for added safety. Arched swing spout. 1.8 GPM maximum flow rate at 60 PSI. CAL Green compliant. ADA compliant. Limited lifetime warranty.

| STOCK# | PACK | CASE | DESCRIPTION | MFR# | UPC# |
|--------|------|------|----------------------------|-----------|--------------|
| 062658 | 1 | 89 | MATCHING SIDE SPRAY CHROME | K10412-CP | 087206888366 |

Moen® Weatherly®

Flexible supplies with 3/8" compression fittings. With side spray, Duralock™ Quick Connect Installation OPERATION. Lever style handle. Operates with less than 5 Lbs. of force FLOW. Flow is limited to 1.5 GPM (5.7 L/min) at 60 psi. Operates in eco-performance mode by default in aerated and spray stream. CARTRIDGE, 1255™ Duralast™ cartridge for Single-Handle Faucets. Engineered polymers, non-ferrous and stainless steel materials STANDARDS. Third party certified to IAPMO Green, ASME A112.18.1/CSA B-125.1 and all applicable requirements referenced therein including NSF 61 & 372, Meets CalGreen and Georgia SB370 requirements. Complies with California Proposition 65 and with the Federal Safe Drinking Water Act. ADA for lever handle.

| | | • | | - | |
|--------|------|-----------------|-------------|-----------|--------------|
| STOCK# | PACK | CASE | DESCRIPTION | MFR# | UPC# |
| 063200 | 1 | STAINLESS STEEL | • | M87999SRS | 026508221327 |







ELincoln PRODUCTS





Single Handle (Continued)

Peerless® Classic

Washerless ball valve. 8" centerset. Metal lever handle. Spout swivels 360 degrees. 1.8 GPM maximum flow rate at 60 PSI. CAL Green compliant. ADA compliant. Limited lifetime warranty.

| STOCK# | PACK | CASE | DESCRIPTION | MFR# | UPC# |
|--------|------|------|-------------------------------------|--------|--------------|
| 062401 | 1 | 3 | 3-HOLE W/BLACK SPRAY ON DECK CHROME | P114LF | 034449651905 |
| 062402 | 1 | 3 | 4-HOLE W/BLACK SIDE SPRAY CHROME | P115LF | 034449651882 |

Peerless® Westchester™

Maximum 1.5 GPM @ 60 psi. 5.7 L/min @ 414 kPa. Solid brass casted body. One or three hole mount (escutcheon optional, not included). Ceramic cartridge. Spout rotates 360°. Red/Blue indicator markings, Polymer braided flexible supply hose with 3/8" compression fitting - 29 1/2" (750 mm) long

| STOCK# | PACK | CASE | DESCRIPTION | MFR# | UPC# |
|--------|------|------|-----------------|-------------|--------------|
| 062403 | 1 | 3 | CHROME | PP1923LF | 034449883108 |
| 062404 | 1 | 3 | STAINLESS STEEL | PP1923LF-SS | 034449882613 |

Pfister® Brookwood™

Ceramic disc cartridge. 3-Hole installation. 8" centerset. Metal lever handle. Spout swivels 360 degrees. 1.8 GPM maximum flow rate at 60 PSI. CAL Green compliant. ADA compliant. Lifetime warranty.

| STOCK# | PACK | CASE | DESCRIPTION | MFR# | UPC# |
|--------|------|------|--|------------|--------------|
| 060085 | 1 | 3 | MATCHING SPRAY ON DECK CHROME | LF034-3ALC | 038877603703 |
| 060086 | 1 | 3 | MATCHING SPRAY ON DECK STAINLESS STEEL | LF034-3ALS | 038877603772 |

Pfister® Pfirst Series™

Washerless stainless steel ball valve. 3-Hole installation. 8" centerset. Metal lever handle. Spout swivels 360 degrees. 1.8 GPM maximum flow rate at 60 PSI. CAL Green compliant. ADA compliant. Lifetime warranty.

| - | | | • | | - |
|--------|------|------|-------------------------------|-----------|--------------|
| STOCK# | PACK | CASE | DESCRIPTION | MFR# | UPC# |
| 060035 | 1 | 3 | MATCHING SPRAY ON DECK CHROME | G134-3444 | 038877552360 |

PROFLO® Classic

Ceramic disc cartridge. 8" centerset. Metal lever handle. With side sprayer. Spout swivels 360 degrees. 1.5 GPM

| flow rate at 60 PSI. EPA WaterSense | | | | erSense approved. CAL Green compliant. ADA c | approved. CAL Green compliant. ADA compliant. Limited lifetime wa | | |
|-------------------------------------|-------------|---------|------|--|---|--------------|--|
| | STOCK# | PACK | CASE | DESCRIPTION | MFR# | UPC# | |
| | 3-Hole Inst | allatio | า. | | | _ | |
| | 060115 | 12 | 192 | MATCHING SPRAY ON DECK CHROME | PFXC4121CP | 781889236239 | |
| | 060116 | 12 | 192 | MATCHING SPRAY ON DECK BRUSHED NICKEL | PFXC4121BN | 781889236222 | |
| | 060110 | 12 | 192 | BLACK SPRAY ON DECK CHROME | PFXC3121CP | 781889236185 | |
| | 060108 | 12 | 144 | LESS SIDE SPRAY CHROME | PFXC3101CP | 781889236161 | |
| į | 060112 | 12 | 192 | LESS SIDE SPRAY BRUSHED NICKEL | PFXC4101BN | 781889236192 | |
| | 4-Hole Inst | allatio | า. | | | | |
| | 060113 | 6 | 126 | MATCHING SIDE SPRAY CHROME | PFXC4111CP | 781889236215 | |
| | 060114 | 12 | 192 | MATCHING SIDE SPRAY BRUSHED NICKEL | PFXC4111BN | 781889236208 | |
| | 060109 | 12 | 192 | BLACK SIDE SPRAY CHROME | PFXC3111CP | 781889236178 | |

PROFLO® Residential

Ceramic disc catridge. 1 or 3-hole sink installation. 8" centerset. Metal handle. Optional deck plate included. Swivel spout. 1.8 GPM maximum flow rate at 60 PSI. CAL Green compliant. ADA compliant. Limited lifetime warranty.

| STOCK# | PACK | CASE | DESCRIPTION | MFR# | UPC# |
|--------|------|------|------------------------|------------|--------------|
| 060118 | 6 | 120 | LESS SIDE SPRAY CHROME | PFXC1901CP | 781889290927 |



All Products Used for Potable Water are:



Pulldown Hands-Free Faucets



BioBidet® FLOW 2 Function Spray

The FLOW Single Handle Pull-Down faucet with hands-free motion sensing technology is the next essential upgrade in kitchen technology. The simple and easy installation does not require any hardwiring but features a quick insertion method installation and since it is not hardwired it will be able to function normally even during a power outage. The FLOW faucet meets lead-free standards, a 2-function spray head, durable ceramic cartridge, metallic waterway, and an easy wipe clean finish. Available in polished chrome or nickel. Easily swap between hands-free motion sensing mode or the option to use it as a traditional manual faucet. Pull down the faucet head to automatically spray and release to instantly turn the water off as the head retracts back into place on its own.

| STOCK# | PACK | CASE | DESCRIPTION | MFR# | UPC# |
|--------|------|------|-------------------|-----------|--------------|
| 060470 | 1 | 6 | CHROME | UP7000CP | 640841951750 |
| 060471 | 1 | 6 | BRUSHED NICKEL | UP7000BN | 640841951767 |
| 060472 | 1 | 6 | OIL RUBBED BRONZE | UP7000ORB | 601202438365 |



Pfister® Stellen React®-3 Function Spray

Touch free, actuation indicator, plug-in (battery pack available). 3 function pull down sprayer. 1 or 3 hole installation 1.8 GPM

| STOCK# | PACK | CASE | DESCRIPTION | MFR# | UPC# |
|--------|------|------|-----------------|------------|--------------|
| 060001 | 1 | 3 | MATTE BLACK | PLG529ESAB | 038877629451 |
| 060002 | 1 | 3 | STAINLESS STEEL | PLG529ESAS | 691200480961 |

Pulldown Faucets



American Standard® McKenzie™

Washerless 40mm ceramic disc cartridge. 1-Hole installation. Metal lever handle. High arc with matching soap dispenser. Sprayhead with adjustable spray pattern and push button activation. Complete with two integral check valves. Separate deck-mount soap dispenser. 1.8 GPM maximum flow rate at 60 PSI. CAL Green compliant. ADA compliant. Lifetime warranty.

| STOCK# | PACK | CASE | DESCRIPTION | MFR# | UPC# |
|--------|------|-----------------|-------------|--------------|--------------|
| 060507 | 1 | STAINLESS STEEL | | 9012.301.075 | 012611491115 |



Delta® Trinsic

Touch2O® Technology. DIAMOND Seal® Technology, MagnaTite® Magnetic Docking. Touch-Clean® Spray-head. 1.8 GPM at 60 PSI. 6.8 L/Min @ 414 kPa. One or three hole mount (Escutcheon included with kitchen models. For prep models, order separately). Diamond coated ceramic cartridge. 3/8" O.D. straight, staggered pex supply lines. Spout rotates 360°. Red/Blue indicator markings. Two-function wand. Aerated stream or spray. Dual integral check valves in sprayer. LED indicator light signals on-off, water temperature and when batteries run low. Uses 6 AA (included) or 6 C (optional) batteries. Optional 120V AC adapter available (3 prong grounded outlet required).

| STOCK# | PACK | CASE | DESCRIPTION | MFR# | UPC# |
|--------|------|------|------------------|--------------|--------------|
| 062506 | 1 | 3 | ARCTIC STAINLESS | 9113T-AR-DST | 034449787086 |



Hansgrohe® Allegro E Prep

Ceramic disc cartridge. Single-hole installation. Metal lever handle. Sprayhead with full and needle sprays. Spout swivels 150 degrees. 1.8 GPM maximum flow rate at 60 PSI. CAL Green compliant. ADA compliant. Limited lifetime warranty.

| STOCK# | PACK | CASE | DESCRIPTION | MFR# | UPC# |
|--------|------|-------------|-------------|-----------|---------------|
| 060902 | 1 | STEEL OPTIK | | H04067860 | 4011097597706 |

ELincoln PRODUCTS





Pulldown Faucets (Continued)

Hansqrohe® Axor Citterio™

Ceramic disc cartridge. Single-hole installation. Metal lever handle. Sprayhead with full spray and needle spray. Spout arm swivels 360 degrees. 1.8 GPM maximum flow rate at 60 PSI. CAL Green compliant. ADA compliant. Limited lifetime warranty.

| STOCK# | PACK | CASE | DESCRIPTION | MFR# | UPC# |
|--------|------|--------|-------------|------------|--------------|
| 060900 | 1 | CHROME | | AX39840001 | 054374617050 |

Hansgrohe® Talis® S2

Ceramic disc cartridge. Single-hole installation. Metal lever handle. Sprayhead with full and needle sprays. Magnetic sprayhead docking. Spout swivels 150 degrees. 1.8 GPM maximum flow rate at 60 PSI. CAL Green compliant. ADA compliant. Limited lifetime warranty.

| STOCK# | PACK | CASE | DESCRIPTION | MFR# | UPC# |
|--------|------|--------|-------------|-----------|---------------|
| 060901 | 1 | CHROME | | H14877001 | 4011097658803 |

Kohler[®] Bellera[™]

Ceramic disc cartridge. 1 or 3-hole installation. Right-hand metal lever handle. Sprayhead with stream, sweep, pause settings. Spout swivels 360 degrees. Optional deck plate included. 1.8 GPM flow rate at 60 PSI. CAL Green compliant. ADA compliant. Limited lifetime warranty.

| STOCK# | PACK | CASE | DESCRIPTION | MFR# | UPC# |
|--------|------|------|-------------------|---------|--------------|
| 062652 | 3 | 40 | VIBRANT STAINLESS | K560-VS | 885612016812 |

Kohler[®] Cruette[™]

Ceramic disc cartridge. 1 or 3-hole installation. Metal lever handle. Sprayhead with stream, sweep, pause settings. Spout swivels 360 degrees. Optional deck plate included. 1.8 GPM flow rate at 60 PSI. CAL Green compliant. ADA compliant. Limited lifetime warranty.

| STOCK# | PACK | CASE | DESCRIPTION | MFR# | UPC# |
|--------|------|------|-------------------|---------|--------------|
| 062655 | 1 | 3 | CHROME | K780-CP | 885612016843 |
| 062657 | 1 | 80 | VIBRANT STAINLESS | K780-VS | 885612016836 |



Kohler® Simplice™

Ceramic disc cartridge. 2-Hole installation. Metal lever handle. Sprayhead with spray, aerated stream, and pause settings. Spout swivels 360 degrees. Remote valve configuration provides simplicity of operation. 1.8 GPM maximum flow rate at 60 PSI. CAL Green compliant. ADA compliant. Limited lifetime warranty.

| | | | | | | - |
|--------|------|------|--------|-------------|----------|---------------|
| STOCK# | PACK | CASE | | DESCRIPTION | MFR# | UPC# |
| 062610 | 1 | 3 | CHROME | | K-647-CP | 6505314720141 |



Kohler[®] Simplice[™]

Ceramic disc cartridge. 1 or 3-hole installation. Right-hand lever handle. Sprayhead with spray, aerated stream, and pause settings. Temperature memory allows faucet to be turned on and off at the temperature set during prior usage. Optional deck plate included. 1.8 GPM maximum flow rate at 60 PSI. CAL Green compliant. ADA compliant. Limited lifetime warranty.

| STOCK# | PACK | CASE | DESCRIPTION | MFR# | UPC# |
|--------|------|------|-------------------|---------|--------------|
| 062653 | 1 | 3 | VIBRANT STAINLESS | 596-VS | 650531660671 |
| 062650 | 1 | 3 | CHROME | K596-CP | 650531660640 |



Single hole installation. Ceramic cartridge 1.8 GPM. Solid brass construction. Deck mounted installation. Spout Reach: 8-3/4". Spout Height: 9-1/8". 360° swivel spout range. Mounting Hole Size: 1 3/8".

| STOCK# | PACK | CASE | DESCRIPTION | MFR# | UPC# |
|--------|------|--------|-------------|----------------|--------------|
| 060941 | 1 | CHROME | | 10.441.003.000 | 630642297201 |





Pulldown Faucets (Continued)

Moen® Anabelle®

Hydrolock® quick connect installation. Pullout spray with 68" braided hose. Flexible supply lines with 3/8" compression fittings connect directly to supply stop. 360° rotating spout operation. Single handle lever. Operates with less than 5 Lbs. of force. Operates in stream or spray mode in the pullout or retracted position. When filling a vessel outside the sink, the pause feature conveniently stops the flow of water as the wand passes over the counter top FLOW. Flow is limited to 1.5 GPM (5.7 L/min) at 60 psi. Cartridge, 1255™ Duralast™ cartridge for Single-Handle Faucets. Third party certified to IAPMO Green ASME A112.18.1/CSA B-125.1 and all applicable requirements referenced therein including NSF 61/9, Meets CalGreen and Georgia SB370 requirements. Contains no more than 0.25% weighted average lead content. Complies with California Proposition 65 and with the Federal Safe Drinking Water Act. The back-flow protection system in the device consists of two independently operating check valves, a primary and a secondary which prevent back-flow. ADA for lever handle.

| STOCK# | PACK | CASE | DESCRIPTION | MFR# | UPC# |
|--------|------|-----------------|-------------|-------------|--------------|
| 063202 | 1 | STAINLESS STEEL | • | MCA87003SRS | 026508209097 |

Moen[®] Brantford[™]

Ceramic disc cartridge. 1 or 3-Hole installation. Metal lever handle. Spout swivels 360-degrees. Optional deck plate included. Resists fingerprints and water spot. Sprayhead with aerated stream, pause and powerful rinse settings. 1.5 GPM flow rate at 60 PSI. EPA Watersense approved. CAL Green compliant. ADA compliant. Limited lifetime warranty.

| STOCK# | PACK | CASE | DESCRIPTION | MFR# | UPC# |
|--------|------|------|------------------------------|---------|--------------|
| 063206 | 1 | 3 | SPOT RESIST® STAINLESS STEEL | 7185SRS | 026508242940 |

Moen® Tullis®

Reflex™ pulldown system offers smooth operation, easy movement and secure docking. Duralock™ quick connect system. Power Boost™ Technology provides boosted water performance with the push of a button. Flexible supply lines with 3/8" compression fittings. High arc spout provides height and reach to fill or clean large pots while pull out wand provides the maneuverability for cleaning or rinsing. 360° rotating spout operation. Lever style handle. Right hand mount only. Temperature controlled by 100° arc of handle travel. Operates with less than 5 Lbs. of force. Operates in stream or spray mode in the pullout or retracted position FLOW. Standard flow is limited to 1.5GPM (5.7 L/min) at 60 psi. Power Boost™ Button activates Boosted Stream and Boosted Spray. Cartridge, 1255™ Duralast™ for Single-Handle Faucets. Third party certified to IAPMO Green, ASME A112.18.1/CSA B125.1. Certified to NSF 61/9 & 372. Meets CalGreen and Georgia SB370 requirements. Complies with California Proposition 65 and with the Federal Safe Drinking Water Act. The back-flow protection system in the device consists of two independently operating check valves, a primary and a secondary which prevent back-flow. ADA for lever handle.

| STOCK# | PACK | CASE | DESCRIPTION | MFR# | UPC# |
|--------|------|--------|-------------|-----------|--------------|
| 063203 | 1 | CHROME | | M87235SRS | 068999203277 |

Peerless® Westchester®

Maximum 1.5 GPM @ 60 psi, 5.7 L/min @ 414 kPa. One, two, three, four hole mount options (escutcheon and soap dispenser optional, sold separately). Two-function wand; aerated stream or spray. Dual integral check valves in sprayer. Ceramic cartridge. Spout rotates 360°. Red/Blue indicator markings. Polymer braided flexible supply hose with with 3/8" compression fitting - 28 7/8" (733mm) long.

| STOCK# | PACK | CASE | | DESCRIPTION | MFR# | UPC# |
|--------|------|------|-----------------|-------------|------------|--------------|
| 062413 | 1 | 3 | STAINLESS STEEL | | P7923LF-SS | 034449883153 |

Pfister® Ainsley®

Ceramic disc cartridge. 1 to 4 Hole installation. Metal lever handle. Spout swivels 360 degrees. Optional deck plate included. Adjust from powerful spray, to gentle rinse, or something in between. 1.8 GPM flow rate at 60 PSI. Cal Green. ADA compliant. Lifetime warranty.

| STOCK# | PACK | CASE | DESCRIPTION | MFR# | UPC# |
|--------|------|------|----------------------------------|------------|--------------|
| 060087 | 1 | | STAINLESS STEEL W/SOAP DISPENSER | LF529-7AYS | 038877606193 |
| 060088 | 1 | | TUSCAN BRONZE W/SOAP DISPENSER | LF529-7AYY | 038877606209 |



ELincoln PRODUCTS

All Products Used for Potable Water are:





Pulldown Faucets (Continued)

Pfister[®] Ashfield[™]

Ceramic disc cartridge. 2 to 4 Hole installation. Metal lever handle. Matching soap dispenser. Spout swivels 360 degrees. Optional deck plate included. Adjust from powerful spray, to gentle rinse, or something in between. 1.8 GPM flow rate at 60 PSI. Cal Green. ADA compliant. Lifetime warranty.

| STOCK# | PACK | CASE | | DESCRIPTION | MFR# | UPC# |
|--------|------|------|-----------------|-------------|------------|--------------|
| 060075 | 1 | 3 | STAINLESS STEEL | | GT-529-YPK | 038877547663 |



Pfister® Pfirst Series

Ceramic disc cartridge. 1 to 3 Hole installation. Metal lever handle. Spout swivels 360 degrees. Optional deck plate included. Adjust from powerful spray, to gentle rinse, or something in between. 1.8 GPM flow rate at 60 PSI. Cal Green. ADA compliant. Lifetime warranty.

| STOCK# | PACK | CASE | | DESCRIPTION | MFR# | UPC# |
|--------|------|------|-----------------|-------------|-----------|--------------|
| 060016 | 1 | | STAINLESS STEEL | | G529-PF1S | 038877616871 |



Pfister® Stellen

Ceramic disc cartridge. 1 to 3 Hole installation. Metal lever handle. Spout swivels 360 degrees. Optional deck plate included. Adjust from powerful spray, to gentle rinse, or something in between. 1.8 GPM flow rate at 60 PSI. Cal Green. ADA compliant. Lifetime warranty.

| STOCK# | PACK | CASE | | DESCRIPTION | MFR# | UPC# |
|--------|------|------|-------|-------------|------------|--------------|
| 060003 | 1 | 3 | BLACK | | LG-529-SAB | 038877621554 |



Pfister® Wheaton®

Ceramic disc cartridge. 2 or 4 hole installation. Metal lever handle. Spout swivels 360 degrees. Matching soap dispenser. Optional deck plate included. Sprayhead with spray, stream, and pause settings. 1.8 GPM flow rate at 60 PSI. Cal Green. ADA compliant. Lifetime warranty.

| STOCK# | PACK | CASE | DESCRIPT | ION MFR# | UPC# |
|--------|------|------|-----------------|-------------|--------------|
| 060176 | 1 | 3 | STAINLESS STEEL | GT-529-WH1S | 038877616826 |
| 060177 | 1 | 3 | TUSCAN BRONZE | GT-529-WH1Y | 038877616833 |



PROFLO® Gooseneck

Ceramic disc cartridge. 1 or 3-hole installation. Metal lever handle. 2 function sprayhead with pause. Optional deck plate included. 1.8 GPM flow rate at 60 PSI. CAL Green compliant. ADA compliant. Limited lifetime warranty.

| STOCK# | PACK | CASE | | DESCRIPTION | MFR# | UPC# |
|--------|------|------|----------------|-------------|------------|--------------|
| 060148 | 1 | 6 | BRUSHED NICKEL | | PFXC9011BN | 781889292174 |



PROFLO® Gooseneck

Ceramic disc cartridge. 1 or 3-hole installation. Metal handle. 3-Function sprayer: stream, full spray & pause. 360 degree turn swivel spout. Optional deck plate included. 1.8 GPM flow rate at 60 PSI. CAL Green compliant. ADA compliant. Limited lifetime warranty.

| STOCK# | PACK | CASE | DESCRIPTION | MFR# | UPC# |
|--------|------|------|----------------|------------|--------------|
| 060144 | 1 | 6 | CHROME | PFXC7011CP | 781889258293 |
| 060145 | 1 | 6 | BRUSHED NICKEL | PFXC7011BN | 781889258286 |

Lincoln PRODUCTS



Pullout Faucets



American Standard® Easy Touch

Washerless 47mm ceramic disc cartridge with integral hot limit safety stop. 1 or 3-hole installation. Optional deck plate included. Sprayhead with an oversized button that switches the water flow from a stream to a spray. 1.8 GPM maximum flow rate at 60 PSI. CAL Green compliant. ADA compliant. Lifetime warranty.

| STOCK# | PACK CASE | DESCRIPTION | MFR# | UPC# |
|--------|-----------|-----------------|----------|--------------|
| 060504 | 1 | CHROME | 6310.002 | 012611444203 |
| 060505 | 1 | STAINLESS STEEL | 6310.075 | 012611444234 |



Delta® Signature®

Diamond coated ceramic cartridge. 1 or 3-hole installation. Metal lever handle. Spout swivels 120 degrees. Pull-out spout operates in an aerated or spray mode via an easy side-to-side push lever. Optional deck plate insluded. 1.8 GPM maximum flow rate at 60 PSI. CAL Green compliant. ADA compliant. Limited lifetime warranty.

| STOCK# | PACK | CASE | | DESCRIPTION | MFR# | UPC# |
|--------|------|------|--------|-------------|--------|--------------|
| 062105 | 1 | 3 | CHROME | | 470DST | 034449576697 |



Kohler® Forté®

Ceramic disc cartridge. 1-Hole installation. Metal lever handle. Swing spout. Sprayhead with touch-control allows you to switch from stream to spray. High-temperature limit setting for added safety. 1.8 GPM maximum flow rate at 60 PSI. CAL Green compliant. ADA compliant. Limited lifetime warranty.

| STOCK# | PACK | CASE | DESCRIPTION | MFR# | UPC# |
|--------|------|------|-------------------|-----------|--------------|
| 062600 | 1 | 3 | CHROME | K10433-CP | 650531224743 |
| 062601 | 1 | | VIBRANT STAINLESS | K10433-VS | 650531236975 |



KWC[®] Luna™

Ceramic disc cartridge with adjustable temperature and flow rate limitation. Metal lever handle. Aerated stream, needle spray. Spout swivels 160 degrees. 1.8 GPM maximum flow rate at 60 PSI. CAL Green compliant. ADA compliant. Limited lifetime warranty.

| STOCK# | PACK C | ASE | DESCRIPTION | MFR# | UPC# |
|--------|--------|--------|-------------|----------------|--------------|
| 060940 | 1 | CHROME | | 10.211.033.000 | 630642282832 |



Peerless® Xander®

Maximum 1.5 GPM @ 60 psi. 5.7 L/min @ 414 kPa. One, two, three, four hole mount options (escutcheon and soap dispenser optional. sold separately). Two-function wand; aerated stream or spray. Dual integral check valves in sprayer. Ceramic cartridge, Spout rotates 120°. Red/Blue indicator markings. Polymer braided flexible supply hose with 3/8" compression fitting - 26 1/8" (664 mm) long.

| STOCK# | PACK | CASE | D | ESCRIPTION | MFR# | UPC# |
|--------|------|------|-----------------|------------|-------------|--------------|
| 062409 | 1 | 6 | CHROME | | PP6919LF | 034449866385 |
| 062410 | 1 | 6 | STAINLESS STEEL | | PP6919LF-SS | 034449866378 |



Pfister® Pfirst Series™

Ceramic disc cartridge. 1 or 3-hole installation. Metal lever handle. Spout swivels 360 degrees. Optional deck plate included.1.8 GPM maximum flow rate at 60 PSI. CAL Green compliant. ADA compliant. Lifetime Warranty.

| STOCK# | PACK | CASE | DESCRIPTION | MFR# | UPC# |
|--------|------|------|-----------------|-----------|--------------|
| 060064 | 1 | 3 | WHITE | G133-10WW | 038877548783 |
| 060065 | 1 | 3 | CHROME | G133-10CC | 038877548769 |
| 060066 | 1 | 3 | STAINLESS STEEL | G133-10SS | 038877548776 |

ELincoln PRODUCTS

All Products Used for Potable Water are:



636



Pullout Faucets (Continued)

PROFLO®

Ceramic disc cartridge. 1 or 3-hole installation. Metal lever handle. 2 function sprayhead. Optional deck plate included. 1.5 GPM flow rate at 60 PSI. EPA WaterSense approved. CAL Green compliant. ADA compliant. Limited lifetime warranty.

| STOCK# | PACK | CASE | DES | SCRIPTION | MFR# | UPC# |
|--------|------|------|----------------|-----------|------------|--------------|
| 060140 | 6 | 72 | CHROME | | PFXC5150CP | 781889236253 |
| 060141 | 6 | 114 | BRUSHED NICKEL | | PFXC5150BN | 781889236246 |

Rohl® De' Lux[™] Long Sprayhead Ceramic disc cartridge. 1-Hole installation. Straight lever handle. Swivel spout. Anti-scald device. Double

check valve. 1.8 GPM maximum flow rate at 60 PSI. CAL Green compliant. ADA compliant. Limited lifetime warranty

| STOCK# | PACK | CASE | DESCRIPTION | MFR# | UPC# |
|---------|------|--------------|-------------|----------|--------------|
| 060983▲ | 1 | SATIN NICKEL | | R3810STN | 824438028944 |

Pre Rinse Faucets



Miseno® Pre-Rinse

1.8GPM, Faucet body constructed from solid brass, Drip-free ceramic disc mixing valve cartridge, WaterSense, cUPC/IAPMO listed, NSF 61-9, NSF/ANSI 372, Meets ASME A112.18.1 / CSA B125.1, ADA

| STOCK# | PACK | CASE | | DESCRIPTION | MFR# | UPC# |
|--------|------|------|--------|-------------|-----------|--------------|
| 060802 | 1 | 6 | CHROME | | MNO500DCP | 781889345153 |
| 060803 | 1 | 6 | CHROME | | MNO500DSS | 781889345160 |

PROFLO® Pre-Rinse

Max. flow rate: 1.8 gpm at 60 PSI, 1 or 3 hole installation, Optional deck plate included, Ceramic disc cartridge, Two-function sprayer: steam and full spray Warranty and Codes, limited lifetime warranty when installed in residential applications. The warranty is five years in commercial applications. meets ASME: A112.18.1. Compliant with lead content requirements of California AB 1953 Meets ASME: A112.18.1 NSF 61 compliant, cUPC/IAPMO listed, ADA compliant when installed in accordance with ADA guidelines

| STOCK# | PACK | CASE | DESCRIPTION | MFR# | UPC# |
|--------|------|------|----------------|------------|--------------|
| 060121 | 1 | 6 | CHROME | PFXC5012CP | 781889321232 |
| 060122 | 1 | 6 | BRUSHED NICKEL | PFXC5012BN | 78188932124 |

Two Handle Faucets



Delta® Classic

Washerless stem cartridges. 3-hole installation. 8" centerset. Spout swivels 360 degrees. 1.8 GPM flow rate at 60 PSI. CAL Green compliant. Limited lifetime warranty.

| STOCK# | PACK | CASE | DESCRIPTION | MFR# | UPC# |
|-------------|-------|--------|------------------------|--------|--------------|
| Metal wrist | blade | handle | s. ADA compliant. | | |
| 062101 | 1 | 6 | LESS SIDE SPRAY CHROME | 2100LF | 034449620055 |
| Acrylic kno | | dles. | LESS SIDE SPRAY CHROME | 2102LF | 034449620062 |

ELincoln'PRODUCTS

All Products Used for Potable Water are:



[▲] For **Proposition 65** warnings please refer to page 25 at the end of this section.

Two Handles (Continued)

Kingston Brass® Americana

1/4 turn washerless cartridges. 3-hole installation. 8" centerset. Swivel spout. 1.8 GPM flow rate at 60 PSI. CAL Green compliant. 10-Year limited warranty.



Kitchen Faucets

| | | | , | | |
|-------------|--------|-------|------------------------|-------|--------------|
| STOCK# | PACK | CASE | DESCRIPTION | MFR# | UPC# |
| Metal blad | e hand | les. | | | _ |
| 068027▲ | 1 | 6 | LESS SIDE SPRAY CHROME | KB120 | 663370137259 |
| Acrylic kno | b hand | dles. | | | |
| 068030▲ | 1 | 6 | LESS SIDE SPRAY CHROME | KB111 | 663370137242 |

Kingston Brass® Economic

1/4 turn ceramic disc cartridge. 3-hole installation. 8" centerset. Acrylic handles. Swivel spout. 1.8 GPM flow rate at 60 PSI. CAL Green compliant. 10-Year limited warranty.

| STOCK# | PACK | CASE | DESCRIPTION | MFR# | UPC# |
|--------|------|------|------------------------|--------|--------------|
| 068952 | 1 | 12 | LESS SIDE SPRAY CHROME | CK0207 | 663370320705 |



Kingston Brass® Restoration

1/4 turn washerless cartridge. 2-Hole installation. 8" centerset. Porcelain lever handles. 1.8 GPM flow rate at 60 PSI. CAL Green compliant. 10-Year limited warranty.

| STOCK# | PACK | CASE | DESCRIPTION | MFR# | UPC# |
|---------|------|------|------------------------|----------|--------------|
| 068077▲ | 1 | 6 | LESS SIDE SPRAY CHROME | KB3741PL | 663370137297 |



Moen[®] Solidad™

3/8" IPS connections. Duralock™ quick connect system for easy installation. Two-handle lever handle makes it easy to adjust the water. Includes side spray hose. 4-Hole installation. 1.5 GPM (5.7 L/Min) Max. Complies with Americans with Disabilities Act (ADA) specifications. Meets current legislation, including ab1953 (California) and s152 (Vermont). Limited lifetime warranty.

| STOCK# | PACK | CASE | DESCRIPTION | MFR# | UPC# |
|--------|------|--------|-------------|---------|--------------|
| 063201 | 1 | CHROME | | CA87015 | 026508200179 |



Peerless[®] Westchester[™] Bridge[®]

Maximum 1.5 GPM @ 60 psi, 5.7 L/min @ 414 kPa. Two handle kitchen faucet for exposed mounting on 2 hole sinks with 8° centers. Ceramic cartridge. Spout rotates 360° . Red/Blue indicator button markings. $1/2^{\circ}$ -14 NPSM threaded male inlet shanks.

| STOCK# | PACK | CASE | | DESCRIPTION | MFR# | UPC# |
|--------|------|------|-----------------|-------------|------------|--------------|
| 062408 | 1 | 3 | STAINLESS STEEL | | P2923LF-SS | 034449882774 |



Pfister® Delton™

Ceramic disc cartridge. 4-Hole installation. 8" centerset. Metal lever handles. Spout swivels 360 degrees. Includes matching side spray. Mounting hardware included. 1.8 GPM flow rate at 60 PSI. CAL Green compliant. ADA compliant. Lifetime warranty.

| STOCK# | PACK | CASE | DESCRIPTION | MFR# | UPC# |
|--------|------|------|----------------------------|-----------|--------------|
| 060056 | 1 | 3 | MATCHING SIDE SPRAY CHROME | LF0354THC | 038877603734 |

ELincoln PRODUCTS

All Products Used for Potable Water are:



©2019

[▲] For **Proposition 65** warnings please refer to page 25 at the end of this section.

Two Handles (Continued)

Pfister[®] Pfirst Series[™]

Ceramic disc cartridge. 8" centerset. Metal lever handles. Spout swivels 360 degrees. High Arc. Includes matching side spray. 1.8 GPM flow rate at 60 PSI. CAL Green compliant. ADA compliant. Lifetime warranty.





Pfister® Pfirst Series™ With Windsor® Handles

1/4 turn washerless cartridge. 4-Hole installation. 8" centerset. Acrylic handles. 1.5 GPM flow rate at 60 PSI. EPA Watersense approved. CAL Green compliant. Lifetime warranty.

| STOCK# | PACK | CASE | DESCRIPTION | MFR# | UPC# |
|--------|------|------|-------------------------|-----------|--------------|
| 060030 | 1 | 3 | WHITE SIDE SPRAY CHROME | G135-4100 | 038877400197 |



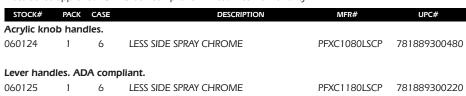
PROFLO® Contemporary

Stainless disc cartridges. 3-Hole installation. 8" centerset. Metal lever handles. Spout swivels 360-degrees. High arc spout. 1.8 GPM flow rate at 60 PSI. CAL Green compliant. ADA Compliant. Limited lifetime warranty.

| STOCK# | PACK | CASE | DESCRIPTION | MFR# | UPC# |
|--------|------|------|------------------------|--------------|--------------|
| 060106 | 6 | 120 | LESS SIDE SPRAY CHROME | PFXC6880LSCP | 781889292143 |



Ceramic disc cartridges. 3-Hole installation. 8" centerset. Swivel spout. 1.5 GPM flow rate at 60 PSI. EPA WaterSense approved. CAL Green compliant. Limited lifetime warranty.





Rohl® Country Collection

1/4 turn ceramic disc cartridges. 4-Hole installation. 8" centerset. Metal lever handles. Three leg bridge faucet. Superior finish (chemical, scratch, and stain resistant). 1.5 GPM flow rate at 60 PSI. EPA Watersense approved. CAL Green compliant. Limited lifetime warranty.

| STOCK# | PACK | CASE | DESCRIPTION | MFR# | UPC# |
|---------|------|------|-------------------------------------|--------------|--------------|
| 060980▲ | 1 | | MATCHING SIDE SPRAY POLISHED NICKEL | A1458LMWSPN2 | 824438196964 |



For Proposition 65 warnings please refer to page 25 at the end of this section.



Wallmount and Bar Faucets



Kingston Brass® Basic

Compression stems. 2-Hole installation. 7" to 9" adjustable centers spread. Blade handle. Swivel spout. 1.8 GPM flow rateat 60 PSI. CAL Green compliant. 10-Year limited warranty.

| STOCK# | PACK | CASE | | DESCRIPTION | MFR# | UPC# |
|---------|------|------|--------|-------------|-------|--------------|
| 061002▲ | 1 | 6 | CHROME | | KF102 | 663370137945 |



Kingston Brass® Classic

1/4 Turn ceramic disc cartridges. 2-hole installation. 4" to 8-1/2" adjustable centers spread. Metal lever handles. Swivel spout. 1.8 GPM flow rate at 60 PSI. CAL Green compliant. 10-Year limited warranty.

| STOCK# | PACK | CASE | | DESCRIPTION | MFR# | UPC# |
|---------|------|------|--------|-------------|--------|--------------|
| 068020▲ | 1 | 6 | CHROME | | KS313C | 663370137266 |



Kingston Brass® Victorian Style

1/4 Turn ceramic disc cartridges. 2-Hole installation. 4" to 9" adjustable centers spread. Metal cross handles. 360 degree turn swivel spout. 1.8 GPM flow rate at 60 PSI. CAL Green compliant. 10-Year limited warranty.

| STOCK# | PACK | CASE | | DESCRIPTION | MFR# | UPC# |
|---------|------|------|--------|-------------|--------|--------------|
| 068055▲ | 1 | 12 | CHROME | | KS214C | 663370137273 |



Peerless[®]

Washerless stem cartridge. 2-Hole installation. 7" to 9" centers. Metal blade handles. High arc. Rotating spout. 1.8 GPM at 60 psi. EPA WaterSense approved. ADA Compliant. Limited lifetime warranty.

| STOCK# | PACK | CASE | | DESCRIPTION | MFR# | UPC# |
|--------|------|------|--------|-------------|-----------|-------------|
| 062405 | 1 | 3 | CHROME | | P299305LF | 03449652254 |



PROFLO®

2-Hole installation. 7" to 9" centers. Metal lever handles. 6" Swiveling spout. 1.8 GPM at 60 psi. EPA WaterSense approved. ADA Compliant. Limited lifetime warranty.

| | | | | , | | |
|--------|------|------|--------|-------------|---------|--------------|
| STOCK# | PACK | CASE | | DESCRIPTION | MFR# | UPC# |
| 060403 | 24 | 744 | CHROME | | PFXC800 | 781889300114 |



PROFLO®

2-Hole installation. 8" centers. Metal lever handles. 6" Swiveling spout. Traditional bridge style design. 1.8 GPM at 60 psi. EPA WaterSense approved. ADA Compliant. Limited lifetime warranty.

| STOCK# | PACK | CASE | DESCRIPTION | MFR# | UPC# |
|--------|------|------|------------------|----------|--------------|
| 060404 | 24 | 600 | SOAP DISH CHROME | PFXC800U | 781889300138 |

Bar Faucets



Kingston Brass® Magellan

Ouarter turn washerless cartridges. Metal lever handles. 2-Hole installation. 4" centerset. Premium color finish resist tarnishing and corrosion. 1.8 GPM flow rate at 60 PSI. CAL Green compliant. ADA Compliant. Limited lifetime warranty. 10-Year limited warranty.

| STOCK# | PACK | CASE | DESCRIPTION | MFR# | UPC# |
|---------|------|------|-------------------|-------|--------------|
| 068505▲ | 1 | 6 | HIGH SPOUT CHROME | KB491 | 663370137532 |



PROFLO®

Ceramic disc cartridges. 3-Hole installation. 4" centerset. Metel Lever Handles. High-arch gooseneck spout. 1.2 GPM maximum flow rate at 60 PSI. EPA WaterSense approved. CAL Green compliant. ADA Compliant. Limited lifetime warranty.

| STOCK# | PACK | CASE | | DESCRIPTION | MFR# | UPC# |
|--------|------|------|--------|-------------|-------------|--------------|
| 060290 | 1 | 6 | CHROME | | PFWSC6890CP | 781889299692 |
| 060292 | 1 | 6 | CHROME | | PFWSC1190CP | 781889300176 |

ELincoln PRODUCTS

All Products Used for Potable Water are:



For Proposition 65 warnings please refer to page 25 at the end of this section.

Laundry, Basin and **Bubbler Faucets**

Two Handle Laundry



Delta® Classic

Quarter turn washerless cartridges. 2 or 3-Hole installation. 4" centerset. Metel blade handles. Complete with hose thread for easy hook-up. Spout swings 360°. 2.2 GPM water flow rate. ADA Compliant. Lifetime faucet and finish limited warranty

| STOCK# | PACK | CASE | | DESCRIPTION | MFR# | UPC# |
|--------|------|------|--------|-------------|--------|--------------|
| 062106 | 1 | 6 | CHROME | | 2131LF | 034449692175 |



PROFLO®

Ceramic disk cartridges. 2-Hole installaton. 4" Centerset. Metal Lever Handles. Flow Rate (with hose thread adapter): Min. 4.0 GPM. Flow Rate (with optional aerator): Max. 1.2 GPM. ADA compliant. Limited lifetime warranty.

| STOCK# | PACK | CASE | | DESCRIPTION | MFR# | UPC# |
|--------|------|------|--------|-------------|-------------|--------------|
| 060183 | 1 | 6 | CHROME | | PFWSC1120CP | 781889300145 |

Basin Faucets



Single Handle

PROFLO®

Single Hole Faucet Installation. Metal cross handle. Includes hot and cold index buttons. Non-aerated flow. Limited lifetime warranty.

| STOCK# | PACK | CASE | | DESCRIPTION | MFR# | UPC# |
|--------|------|------|--------|-------------|--------|--------------|
| 060400 | 1 | 36 | CHROME | | PFX300 | 781889246054 |

Bubblers

Drinking Fountain Bubblers

Self closing bubbler valve. Metal knob handle. Adjustable water flow. 1/2" NPT inlet.

| STOCK# | PACK | CASE | DESCRIPTION | MFR# | UPC# |
|---------|------|--------|-------------|-----------|--------------|
| 063305 | 1 | CHROME | BOXED | LIN063305 | 054374956449 |
| 063300▲ | 1 | CHROME | BULK | 10341LF | 091712399698 |

Replacement stem for above.

144 BAGGED 054374209071

Push Button Drinking Water Bubbler

The bubbler is activated by a button, 3/8" IPS inlet.

| STOCK# | PACK | CASE | DESCRIPTION | MFR# | UPC# |
|--------|------|--------|-------------|-----------|--------------|
| 063306 | 1 | CHROME | BOXED | LIN063306 | 054374564491 |

Replacement cartridge.

3/8" IPS inlet. This cartridge acts as an on/off valve. When pressed, the cartridge allows the water to flow, and when released, the self-closing action stops the water flow.

| STOCK# | PACK | CASE | DESCRIPTION | MFR# | UPC# |
|--------|------|------|---------------------------------|----------------|-------------|
| 063301 | 12 | 144 | CARTRIDGE UNIVERSAL REPLACEMENT | BAGGED 10345LF | 05437449925 |



[▲] For **Proposition 65** warnings please refer to page 25 at the end of this section.

All Products Used for Potable Water are:



Single Handle

American Standard® Fluent®



Brass body. Washerless 35 mm ceramic disc valve cartridge with integral hot limit safety stop. Braided flexible supply hoses with 3/8" compression connectors. 20" (500 mm) long flexible stainless steel drain cable is pre-assembled to faucet body. Metal Speed Connect® drain body with 1-1/4" (32 mm) tail piece. 1.2 GPM/4.5 L/min. maximum flow rate. Fitting can be mounted on 4" centers using optional escutcheon (2064.101P) or single hole mounting method.

| STOCK# | PACK | CASE | DE | ESCRIPTION | MFR# | UPC# |
|--------|------|------|----------------|------------|--------------|--------------|
| 060633 | 1 | | CHROME | | 7186.101.002 | 012611559136 |
| 060634 | 1 | | BRUSHED NICKEL | | 7186.101.295 | 012611559150 |

American Standard® Jocelyn®



Single control lavatory faucet on 4" centers. Washerless 40mm ceramic disc valve cartridge. Durable cast brass waterway with 1/2" male threaded brass inlet shanks. Metal body with color matched underbody. Lever handle. 20" (500mm) long flexible stainless steel drain cable is pre-assembled to faucet body. Non-Metallic Speed Connect™ drain body with 1-1/4 inch (32mm) tail piece. 1.5 GPM/5.7L/min. maximum flow rate.

| STOCK# | PACK | CASE | DESCRI | PTION | MFR# | UPC# |
|--------|------|------|----------------|-------|--------------|--------------|
| 060607 | 1 | | CHROME | | 9316.110.002 | 012611483370 |
| 060608 | 1 | | BRUSHED NICKEL | | 9316.110.295 | 012611483387 |

American Standard® Reliant 3®



All metal body with choice of metal lever, indexed metal lever handle or optional extra long lever handle. Washerless 47 mm ceramic disc valve cartridge with integral hot limit safety stop. Durable cast brass waterway. Braided flexible supply hoses with 3/8" compression connections. 20" (500 mm) long flexible stainless steel drain cable is pre-assembled to faucet body. Metal Speed Connect® drain body (on 7385.000 & 7385.008) with 1-1/4" (32 mm) tail piece. 1.2 GPM/4.5 L/min. maximum flow rate.

| STOCK# | PACK | CASE | DESCRIPTION | MFR# | UPC# |
|--------|------|--------|-------------|--------------|--------------|
| 060642 | 1 | CHROME | | 7385.000.002 | 012611399855 |

Delta® Classic Style



Diamond coated ceramic cartridges. 3-hole installation. 4" centerset. Metal lever handle. Metal drain with pop-up type fitting with plated flange and stopper. 1.5 GPM flow rate at 60 PSI. EPA WaterSense approved. CAL Green compliant. ADA compliant. Limited lifetime warranty.

| STOCK# | PACK | CASE | | DESCRIPTION | MFR# | UPC# |
|--------|------|------|--------|-------------|-----------|--------------|
| 062520 | 1 | 3 | CHROME | | 520MPUDST | 034449581646 |

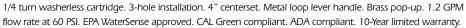
Hansgrohe® Focus™



Ceramic disc cartridge. Single hole centerset installation. With boltic handle lock. Metal lever handle Includes base plate. Includes pop-up assembly. 1.5 GPM flow rate at 60 PSI. EPA WaterSense approved. CAL Green compliant. ADA compliant. Limited lifetime warranty.

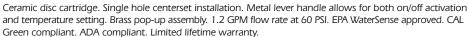
| STOCK# | PACK | CASE | | DESCRIPTION | MFR# | UPC# |
|--------|------|------|----------------|-------------|-----------|------|
| 060903 | 1 | | BRUSHED NICKEL | | H04370820 | |

Kingston Brass® Wyndham



| STOCK# | PACK | CASE | | DESCRIPTION | MFR# | UPC# |
|---------|------|------|--------|-------------|--------|--------------|
| 068315▲ | 1 | 6 | CHROME | | KB511B | 663370137327 |

Kohler[®] July[™]



| | | | • | 3 | | |
|--------|------|------|--------|-------------|-------------|--------------|
| STOCK# | PACK | CASE | | DESCRIPTION | MFR# | UPC# |
| 062576 | 1 | 213 | CHROME | | K98146-4-CP | 885612154996 |



[▲] For **Proposition 65** warnings please refer to page 25 at the end of this section.



(800) 735 - 4503



©2019

Single Handle (Continued)

Miseno® Elysa®



Flow rate: 1.2GPM, Height: 8-3/16", Spout height: 4-3/8", Spout reach: 4-7/16", Material: Brass, Max. deck thickness: 2", Valve type: Ceramic disc. Includes pop-up drain assembly. Faucet includes escutcheon plate to cover additional faucet holes. Complies with ADA standards. Warranty: Limited lifetime. WaterSense certified. Low-lead compliant.

| STOCK# | PACK | CASE | | DESCRIPTION | MFR# | UPC# |
|--------|------|------|----------------|-------------|----------|--------------|
| 060853 | 1 | 6 | CHROME | | MNO611CP | 781889312735 |
| 060854 | 1 | 6 | BRUSHED NICKEL | | MNO611BN | 781889312742 |

Miseno® Santi-V



1.2 GPM. Faucet body constructed of brass. Pull- spray with 2 spray functions. Swivel spout allows for greater access to all areas of the sink. Single lever handle controls the flow and temperature of the water. Faucet includes ceramic disc rough in valve. Includes pop-up drain assembly. ADA compliant. Low lead compliant.

| STOCK# | PACK | CASE | | DESCRIPTION | MFR# | UPC# |
|--------|------|------|----------------|-------------|----------|--------------|
| 060857 | 1 | 6 | BRUSHED NICKEL | | MNO521BN | 781889310731 |

Peerless[®]



Washerless ball valve. 3-hole installation. 4" centerset. Acrylic knob handle. Plastic pop-up assembly. 1.2 GPM flow rate at 60 PSI. EPA WaterSense approved. CAL Green compliant. Limited lifetime warranty.

| STOCK# | PACK | CASE | | DESCRIPTION | MFR# | UPC# |
|--------|------|------|--------|-------------|-------|--------------|
| 062450 | 1 | 3 | CHROME | | 135LF | 034449652315 |

Pfister® Avalon



Ceramic disc cartridge. 1 or 3-Hole Installation. Metal lever handle. Optional deck plate sold separately. Push & seal pop-up. 1.2 GPM flow rate at 60 PSI. EPA WaterSense approved. CAL Green compliant. ADA compliant. Lifetime warranty.

| STOCK# | PACK | CASE | DESCRIPTION | MFR# | UPC# |
|--------|------|--------|-------------|-----------|--------------|
| 060004 | 1 | CHROME | | LG42C-B1C | 038877609965 |

Pfister® Jaida[™]



Ceramic disc cartridge. 1 or 3-Hole Installation. Metal lever handle. Optional deckplate included. Waterfall through spout. Push & seal pop-up. 1.2 GPM flow rate at 60 PSI. EPA WaterSense approved. CAL Green compliant. ADA compliant. Lifetime warranty.

| STOCK# | PACK | CASE | | DESCRIPTION | MFR# | UPC# |
|--------|------|------|--------|-------------|------------|--------------|
| 060014 | 1 | 2 | CHROME | | LF042-JDCW | 038877604458 |

Pfister[®] Parisa[™]



Ceramic disc cartridge. 1 or 3-Hole Installation. Metal lever handle. Optional deckplate included. Push & seal pop-up. 1.2 GPM flow rate at 60 PSI. EPA WaterSense approved. CAL Green compliant. ADA compliant. Lifetime warranty.

| STOCK# | PACK | CASE | DESCRIPTION | MFR# | UPC# |
|--------|------|------|----------------|------------|--------------|
| 060094 | 1 | 3 | CHROME | LF042-PRCC | 038877604106 |
| 060095 | 1 | 3 | BRUSHED NICKEL | LF042-PRKK | 038877604113 |

Pfister® Pfirst Series™



Washerless stainless steel ball valve. 3-hole installation. 4" centerset. Metal lever handle. Includes metal popup assembly. 1.2 GPM flow rate at 60 PSI. EPA WaterSense approved. CAL Green compliant. ADA compliant. Lifetime warranty.

| STOCK# | PACK | CASE | | DESCRIPTION | MFR# | UPC# |
|--------|------|------|--------|-------------|------------|--------------|
| 060013 | 1 | 3 | CHROME | | LG142-6000 | 038877607480 |

Elincoln PRODUCTS



Single Handle (Continued)

PROFLO® PFWSC3016 Series



| STOCK# | PACK | CASE | DESCRIPTION | MFR# | UPC# |
|--------|------|------|-------------------|--------------|--------------|
| 060217 | 1 | 12 | CHROME | PFWSC3016CP | 781889299470 |
| 060218 | 1 | 12 | BRUSHED NICKEL | PFWSC3016BN | 781889299463 |
| 060219 | 1 | 12 | OIL RUBBED BRONZE | PFWSC3016ORB | 781889299487 |

PROFLO® PFWSC4746 Series

Ceramic disc cartridge with adjustable temperature limit stop. 3-hole installation. 4" centerset. Metal lever handle. Includes metal pop-up assembly. 1.2 GPM flow rate at 60 PSI. EPA WaterSense approved. CAL Green compliant. ADA compliant. Limited lifetime warranty.

| STOCK# | PACK | CASE | DESCRIPTION | MFR# | UPC# |
|--------|------|------|----------------|-------------|--------------|
| 060247 | 1 | 6 | CHROME | PFWSC4746CP | 781889299548 |
| 060248 | 1 | 6 | BRUSHED NICKEL | PFWSC4746BN | 781889236147 |

PROFLO® Orrs Series

One piece brass body. Ceramic cartridge. Metal lever handle. Includes metal pop-up. NSF61 compliant. 1.2 GPM water saving aerator. Complies with lead plumbing law. ADA compliant.

| STOCK# | PACK | CASE | | DESCRIPTION | MFR# | UPC# |
|--------|------|------|--------|-------------|-------------|--------------|
| 060270 | 1 | 8 | CHROME | | PFWSC8851CP | 781889314517 |

Two Handle

American Standard® Colony® Soft

Centerset lavatory faucet on 4" centers. 1/4 turn washerless ceramic disc valve cartridges. 1.2 GPM/4.5 L/min. maximum flow rate. Durable cast brass waterways with one-half inch male inlet shanks. Metal body. Color matched underbody. Lever handles. 50/50 Pop-up drain.

| STOCK# | PACK | CASE | DESCRIPTION | MFR# | UPC# |
|--------|------|--------|-------------|--------------|--------------|
| 060629 | 1 | CHROME | | 2275.500.002 | 012611267895 |

American Standard® Fluent®

Durable cast brass spout. 1/4 turn washerless ceramic disc valve cartridges. Metal lever handles. Handles available with optional red and blue indicators (7186.211). One-half inch brass male inlet shanks with brass supply nuts. 20 inch (500mm) long flexible stainless steel drain cable is pre-assembled to faucet body. Metal Speed Connect® drain body with 1-1/4 inch (32mm) tail piece (7186.201 & 7186.211). Non-metallic Speed Connect drain body with 1-1/4 inch (32mm) tail piece (7186.203) 1.2 GPM/4.5 L/min. maximum flow rate.

| STOCK# | PACK | CASE | DESCRIPTION | MFR# | UPC# |
|--------|------|------|-------------------|--------------|--------------|
| 060637 | 1 | | CHROME | 7186.201.002 | 012611559174 |
| 060638 | 1 | | OIL RUBBED BRONZE | 7186.201.224 | 012611559181 |
| 060639 | 1 | | BRUSHED NICKEL | 7186.201.295 | 0126115591 |

American Standard® Winthrop®

Centerset lavatory faucet on 4" centers. 1/4 turn washerless ceramic disc valve cartridges - reversible for use on either "hot" or "cold" side. Durable cast brass waterways with one-half inch male inlet shanks. Metal body. Color matched underbody. 20" (500mm) long flexible stainless steel drain cable is pre-assembled to faucet body. Non-Metallic Speed Connect™ drain body with 1-1/4 inch (32mm) tail piece. 1.5 GPM/5.7L/min. maximum flow rate. Metal lever handles.

| STOCK# | PACK | CASE | DESCRIPTION | MFR# | UPC# |
|--------|------|--------|-------------|--------------|--------------|
| 060613 | 1 | CHROME | | 9046.200.002 | 012611483349 |



ELincoln PRODUCTS

All Products Used for Potable Water are:

(800) 735 - 4503



©2019

Two Handle (Continued)

Delta® Ashlyn™



DIAMOND Seal® Technology. Maximum 1.2 GPM @ 60 psi, 4.54 L/min @ 414 kPa. Three hole mount. Diamond coated ceramic cartridge. 3/8" O.D. straight PEX supply lines. Models without "TP" suffix have metal drain with pop-up type fitting with plated flange and stopper. Models with "TP" suffix have polypropylene pop- up type drain fitting with plated metal flange and stopper cap. Optional thick deck kit (RP76691) adds 1-1/4" max. deck thickness.

| STOCK# | PACK | CASE | | DESCRIPTION | MFR# | UPC# |
|--------|------|------|--------|-------------|--------------|--------------|
| 062505 | 1 | 3 | CHROME | | 2564-MPU-DST | 034449743600 |

Delta® Classic



Solid brass fabricated body., 4" (102 mm) centerset. 3 7/16" (87 mm) long spout. Hot and cold stems are interchangeable. Control mechanism is the rotating cylinder type with stainless steel plate and 180° rotation, with replaceable non-metallic seats operating in stainless steel lined sockets. 1/2"-14 NPSM threaded male inlet shanks. Models with Snap-N-Pop-Up® drain have polypropylene pop-up type fitting with plated flange and stopper., Models with suffix "MPU" have metal drain have popup type fitting with plated flange and stopper. Maximum flow rate 1.5 GPM @ 60 PSI.

| STOCK# | PACK | CASE | | DESCRIPTION | MFR# | UPC# |
|--------|------|------|--------|-------------|------------|--------------|
| 062522 | 1 | 6 | CHROME | | 2522LF-MPU | 034449620154 |

Delta® Lahara®

Diamond coated ceramic disc cartridges. 3-hole installation. 4" centerset. Includes metal pop-up assembly. 1.5 GPM flow rate at 60 PSI. EPA WaterSense approved. CAL Green compliant. ADA compliant. Lifetime warranty.

| STOCK# | PACK | CASE | | DESCRIPTION | MFR# | UPC# |
|--------|------|------|--------|-------------|--------------|--------------|
| 062524 | 1 | 3 | CHROME | | 2538-MPU-DST | 034449686174 |

Kingston Brass® Americana



Washerless cartridges. 3-hole installation. 4" centerset. Acylic knob handles. Plastic construction. Includes plastic pop-up assembly. 1.2 GPM maximum flow rate at 60 PSI. EPA WaterSense approved. CAL Green compliant. 10-Year limited warranty

| STOCK# | PACK | CASE | DESCRIPTION | MFR# | UPC# |
|--------|------|------|--------------------|--------|--------------|
| 068984 | 1 | 6 | CHROME | L0206P | 663370318603 |
| 068986 | 1 | 6 | LESS POP-UP CHROME | L0206 | 663370318597 |

Kingston Brass® English Vintage

Washerless cartridges. 3-hole installation. 4" centerset. Metal lever handles. Includes pop-up assembly. 1.2 GPM maximum flow rate at 60 PSI. EPA WaterSense approved. CAL Green compliant. ADA Compliant. 10-Year limited warranty.

| STOCK# | PACK | CASE | | DESCRIPTION | MFR# | UPC# |
|--------|------|------|--------|-------------|---------|--------------|
| 068058 | 1 | 6 | CHROME | | KB601BL | 663370249051 |



Kingston Brass® Teapot

Washerless cartridges. 3-hole installation. 4" centerset. With porcelain and oak lever handles. Includes ABS/brass pop-up assembly. 1.2 GPM maximum flow rate at 60 PSI. EPA WaterSense approved. CAL Green compliant. ADA Compliant. 10-Year limited warranty.

| STOCK# | PACK | CASE | | DESCRIPTION | MFR# | UPC# |
|---------|------|------|--------|-------------|--------|--------------|
| 068260▲ | 1 | 6 | CHROME | | KB601B | 663370137358 |



A For **Proposition 65** warnings please refer to page 25 at the end of this section.



Two Handle (Continued)

Kingston Brass® Traditional

Washerless cartridges. 3-hole installation. 4" centerset. Includes brass pop-up assembly. 1.2 GPM maximum flow rate at 60 PSI. EPA WaterSense approved. CAL Green compliant. 10-Year limited warranty.



| STOCK# | PACK | CASE | DESCRIPTION | MFR# | UPC# |
|-------------|--------|-------|--------------------|---------|--------------|
| Acrylic kno | b hand | dles. | | | |
| 068230▲ | 1 | 6 | CHROME | KB161B | 663370137754 |
| 068235▲ | 1 | 6 | LESS POP-UP CHROME | KB161LP | 663370137747 |
| | | | | | |
| Metal knob | nand | les. | | | |
| 068250▲ | 1 | 12 | LESS POP-UP CHROME | KF103A | 663370139420 |

Kohler® Alteo®

Ouarter-turn washerless ceramic disc cartridges. 3-hole installation. 4" centerset. Metal lever handles. Includes pop-up assembly. 1.5 GPM maximum flow rate at 60 PSI. EPA WaterSense approved. CAL Green compliant. ADA compliant. Limited lifetime warranty.

| STOCK# | PACK | CASE | DESCRIPTION | MFR# | UPC# |
|--------|------|------|----------------|-------------|--------------|
| 062575 | 1 | 3 | CHROME | K45100-4-CP | 650531977144 |
| 062577 | 1 | 3 | BRUSHED NICKEL | K45100-4-BN | 650531977151 |



Kohler[®] Archer[™]

Quarter-turn washerless ceramic disc cartridges. 3-hole installation. 4" centerset. Metal lever handles. Includes pop-up assembly. 1.5 GPM maximum flow rate at 60 PSI. EPA WaterSense approved. CAL Green compliant. ADA compliant. Limited lifetime warranty.

| STOCK# | PACK | CASE | | DESCRIPTION | MFR# | UPC# |
|--------|------|------|--------|-------------|-------------|--------------|
| 062645 | 1 | 3 | CHROME | | K11075-4-CP | 650531540706 |



Kohler® Devonshire®

Quarter-turn washerless ceramic disc cartridges. 3-hole installation. 4" centerset. Metal lever handles. Includes pop-up assembly. 1.5 GPM maximum flow rate at 60 PSI. EPA WaterSense approved. CAL Green compliant. ADA compliant. Limited lifetime warranty.

| STOCK# | PACK | CASE | DESCRIPTION | MFR# | UPC# |
|--------|------|--------|-------------|-----------|--------------|
| 062563 | 1 | CHROME | | 393-N4-CP | 650531699992 |



Kohler® Forté®

Ceramic disc cartridges. 3-hole installation. 4" centers. Metal sculpted lever handles. Includes metal pop-up assembly. 1.2 GPM maximum flow rate at 60 PSI. EPA WaterSense approved. CAL Green compliant. ADA compliant. Limited lifetime warranty.

| STOCK# | PACK | CASE | | DESCRIPTION | MFR# | UPC# |
|--------|------|------|--------|-------------|-------------|--------------|
| 062635 | 1 | 6 | CHROME | | K10270-4-CP | 087206829918 |



Moen[®] Eva™

Washerless Cartridges. 3-hole 4" installation. 4" centerset. Metal lever handle. Includes metal pop-up assembly. 1.5 GPM maximum flow rate at 60 PSI. EPA WaterSense approved. CAL Green compliant. ADA Compliant. Limited lifetime warranty.

| STOCK# | PACK | CASE | | DESCRIPTION | MFR# | UPC# |
|--------|------|------|--------|-------------|------|--------------|
| 063100 | 1 | 6 | CHROME | | 6410 | 026508153109 |



For **Proposition 65** warnings please refer to page 25 at the end of this section.

All Products Used for Potable Water are:





Two Handle (Continued)

Peerless®

Washerless stem cartridges. 3-hole installation. 4" centerset. Ergonomic blades handles. Includes plastic pop-up assembly. 1.2 GPM flow rate at 60 PSI. EPA WaterSense approved. CAL Green compliant. ADA compliant. Limited lifetime warranty.

| STOCK# | PACK | CASE | | DESCRIPTION | MFR# | UPC# |
|--------|------|------|--------|-------------|-----------|--------------|
| 062451 | 1 | 3 | CHROME | | P299628LF | 034449652575 |

Peerless® Westchester®

The ceramic discs inside the valve improve durability. 1.0 GPM. 3-Hole Installation. 4" between hole centers. A pop-up drain assembly in a matching finish is included in the box. Lifetime Limited Warranty. WaterSense Labeled.

| STOCK# | PACK | CASE | DESCRIPTION | MFR# | UPC# |
|--------|------|------|----------------|------------|--------------|
| 062453 | 1 | 3 | CHROME | P2523LF | 034449883214 |
| 062454 | 1 | 3 | BRUSHED NICKEL | P2523LF-BN | 034449882958 |

Pfister® Arlington™

Ceramic disc cartridges. 3-hole installation. 4" centerset. Metal lever handles. Includes push & seal pop-up. 1.2 GPM maximum flow rate at 60 PSI. EPA WaterSense approved. CAL Green compliant. ADA Compliant. Lifetime warranty.

| | _ | | | | | |
|--------|------|------|----------------|-------------|------------|--------------|
| STOCK# | PACK | CASE | | DESCRIPTION | MFR# | UPC# |
| 060082 | 1 | 2 | TUSCAN BRONZE | | LF048-ARYY | 038877604168 |
| 060005 | 1 | | BRUSHED NICKEL | | LF048-ARKK | 038877605691 |

Pfister® Canton[™]

Ceramic disc cartridges. 3-hole installation. 4" centerset. Metal lever handles. Includes push & seal pop-up. 1.2 GPM maximum flow rate at 60 PSI. EPA WaterSense approved. CAL Green compliant. ADA Compliant. Lifetime warranty.

| | , | | | | | |
|--------|------|------|----------------|-------------|------------|--------------|
| STOCK# | PACK | CASE | | DESCRIPTION | MFR# | UPC# |
| 060083 | 1 | 3 | CHROME | | LF048-CNCC | 038877604175 |
| 060084 | 1 | 3 | BRUSHED NICKEL | | LF048-CNKK | 038877604182 |

Pfister® Langston™

Ceramic disc cartridges. 3-hole installation. 4" centerset. Metal lever handles. Spout swings 360 degrees. Includes push & seal pop-up. 1.2 GPM maximum flow rate at 60 PSI. EPA WaterSense approved. CAL Green compliant. ADA Compliant. Lifetime warranty.

| STOCK# | PACK | CASE | | DESCRIPTION | MFR# | UPC# |
|--------|------|------|--------|-------------|------------|--------------|
| 060009 | 1 | 3 | CHROME | | LF043-LNKK | 038877605639 |

Pfister® Pfirst Series™ - Acrylic Handles

Washerless cartridge. 3-hole installation. 4" centerset. Acrylic knob handles. Includes plastic pop-up assembly. 1.2 GPM maximum flow rate at 60 PSI. EPA WaterSense approved. CAL Green compliant. Lifetime warranty.

| | | | | | • | , |
|--------|------|------|--------|-------------|------------|--------------|
| STOCK# | PACK | CASE | | DESCRIPTION | MFR# | UPC# |
| 060011 | 1 | 3 | CHROME | | LG143-6002 | 038877607589 |

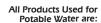
Pfister® Pfirst Series[™] - Metal Handles

Washerless cartridges. 3-hole installation. 4" centerset. Metal lever handles. Includes metal pop-up assembly. 1.2 GPM maximum flow rate at 60 PSI. EPA WaterSense approved. CAL Green compliant. ADA compliant Lifetime warranty.

| STOCK# | PACK | CASE | | DESCRIPTION | MFR# | UPC# |
|--------|------|------|----------------|-------------|------------|--------------|
| 060096 | 1 | 3 | CHROME | | LG143-6100 | 038877607602 |
| 060097 | 1 | 3 | BRUSHED NICKEL | | LG143-610K | 038877607619 |



Lincoln PRODUCTS





Two Handle (Continued)

PROFLO® High Arc

Ceramic disc cartridges. 3-hole installation. 4" centerset. Metal lever handles. Includes brass pop-up assembly. 1.2 GPM maximum flow rate at 60 PSI. EPA WaterSense approved. CAL Green compliant. ADA Compliant. Limited lifetime warranty.



| STOCK# | PACK | CASE | DESCRIPTION | MFR# | UPC# |
|--------|------|------|-------------------|--------------|--------------|
| 060244 | 1 | 6 | CHROME | PFWSC4840CP | 781889299579 |
| 060245 | 1 | 6 | BRUSHED NICKEL | PFWSC4840BN | 781889299562 |
| 060246 | 1 | 6 | OIL RUBBED BRONZE | PFWSC4840ORB | 781889299586 |

PROFLO® Willett

Ceramic disc cartridges. 3-hole installation. 4" centerset. Metal lever handles. Includes brass pop-up assembly. 1.2 GPM maximum flow rate at 60 PSI. Meets ANSI:A112.18.1M cUPC/IAPMO Listed, WaterSense Certified AB1953 Certified.

| STOCK# | PACK | CASE | DESCRIPTION | MFR# | UPC# |
|--------|------|------|----------------|-------------|--------------|
| 060200 | 1 | 6 | CHROME | PFWSC2840CP | 781889299388 |
| 060201 | 1 | 6 | BRUSHED NICKEL | PFWSC2840BN | 781889299371 |

PROFLO® - Metal Handles

Ceramic disc cartridges. 3-hole installation. 4" centerset. Metal lever handles.1.2 GPM maximum flow rate at 60 PSI. EPA WaterSense approved. CAL Green compliant. ADA Compliant. Limited lifetime warranty.





Ceramic disc cartridges. 3-hole installation. 4" centerset. Metal blade handles.1.2 GPM maximum flow rate at 60 PSI. EPA WaterSense approved. CAL Green compliant. ADA Compliant. Limited lifetime warranty.

060212 12 144 LESS POP UP CHROME PFWSC1340LCP 781889300466



Stainless disc cartridges. 3-hole installation. 4" centerset. Metal lever handles. Includes metal pop-up assembly. 1.2 GPM maximum flow rate at 60 PSI. EPA WaterSense approved. CAL Green compliant. ADA Compliant. Limited lifetime warranty.

| 060215 | 6 | 144 | CHROME | PFWSC1240CP | 781889299982 |
|--------|----|-----|----------------|-------------|--------------|
| 060216 | 12 | 144 | BRUSHED NICKEL | PFWSC1240BN | 781889299975 |

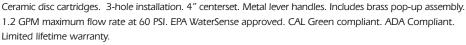
Ceramic Disc Cartridges. 3-hole installation. 4" centerset. Metal lever handles. Includes brass pop-up assembly. 1.2 GPM maximum flow rate at 60 PSI. EPA WaterSense approved. CAL Green compliant. ADA Compliant. Limited lifetime warranty.



 060254
 1
 6
 CHROME
 PFWSC5240CP
 781889300008

 060255
 1
 6
 BRUSHED NICKEL
 PFWSC5240BN
 781889299999

 060256
 1
 6
 OIL RUBBED BRONZE
 PFWSC5240ORB
 781889300015





 060257
 1
 6
 CHROME
 PFWSC6840CP
 781889299630

 060258
 1
 6
 BRUSHED NICKEL
 PFWSC6840BN
 781889299623

PROFLO® - Acrylic Handles

Ceramic disc cartridges. 3-hole installation. 4" centerset. Acrylic knob handles. 1.2 GPM maximum flow rate at 60 PSI. EPA WaterSense approved. CAL Green compliant. Limited lifetime warranty.

| STOCK# | PACK | CASE | DESCRIPTION | MFR# | UPC# |
|--------|------|------|---------------------|--------------|--------------|
| 060213 | 1 | 6 | METAL POP-UP CHROME | PFWSC1040CP | 781889256237 |
| 060214 | 1 | 6 | ABS POP-UP CHROME | PFWSC1040ACP | 781889300459 |



All Products Used for Potable Water are:

(800) 735 - 4503



©2019

Widespread Lavatory Sink Faucets



Delta[®] Ashlyn™

DIAMOND Seal® Technology, EZ Anchor® Top Down Mounting. Maximum 1.2 GPM @ 60 psi, 4.54 L/min @ 414 kPa, Three hole mount. Diamond coated ceramic cartridge. 3/8" O.D. straight, staggered PEX supply lines.

| STOCK# | PACK | CASE | | DESCRIPTION | MFR# | UPC# |
|--------|------|------|--------|-------------|--------------|--------------|
| 062503 | 1 | 3 | CHROME | | 3564-MPU-DST | 034449745345 |



Delta[®] Lahara[®]

Diamond coated ceramic cartridges. 3-Hole installation. Adjustable center-to-center distance between handle installation holes (4"-16"). Metal lever handles. Includes metal pop-up assembly. 1.2 GPM flow rate at 60 PSI. EPA WaterSense approved. CAL Green compliant. ADA compliant. Limited lifetime warranty.

| STOCK# | PACK | CASE | | DESCRIPTION | MFR# | UPC# |
|--------|------|------|--------|-------------|------------|--------------|
| 062502 | 1 | 3 | CHROME | | 3538MPUDST | 034449642811 |



Kingston Brass®

Quarter turn washerless cartridges. 3-Hole installation. 4" to 8" center spread installation. Includes pop-up assembly. 1.2 GPM maximum flow rate at 60 PSI. EPA WaterSense approved. CAL Green compliant. 10-Year limited warranty.

| STOCK# | PACK | CASE | | DESCRIPTION | MFR# | UPC# |
|---------|------|------|--------|-------------|--------|--------------|
| 068267▲ | 1 | 6 | CHROME | | KB961+ | 663370187612 |



Kohler® Alteo®

Quarter-turn washerless ceramic disc cartridges. 3-Hole installation. Adjustable center-to-center distance between handle installation holes (8"-16"). Metal lever handles. High-arched spout. Includes pop-up assembly. 1.2 GPM maximum flow rate at 60 PSI. EPA WaterSense approved. CAL Green compliant. ADA compliant. Limited lifetime warranty.

| STOCK# | PACK | CASE | D | ESCRIPTION | MFR# | UPC# |
|--------|------|------|----------------|------------|-------------|--------------|
| 062570 | 3 | 95 | CHROME | | K45102-4-CP | 650531977045 |
| 062572 | 3 | 95 | BRUSHED NICKEL | | K45102-4-BN | 650531977052 |



Kohler® Archer®

Ceramic disc cartridges. 3-Hole installation. 8" center-to-center. Metal lever handles. Includes pop-up assembly. 1.5 GPM maximum flow rate at 60 PSI. EPA WaterSense approved. CAL Green compliant. ADA compliant. Limited lifetime warranty.

| STOCK# | PACK | CASE | | DESCRIPTION | MFR# | UPC# |
|--------|------|------|--------|-------------|-------------|--------------|
| 062560 | 1 | 6 | CHROME | | K11076-4-CP | 650531540737 |



Kohler® Devonshire®

Quarter-turn washerless ceramic disc cartridges. 3-Hole installation. Adjustable center-to-center distance between handle installation holes (8"-16"). Metal lever handles. Includes pop-up assembly. 1.5 GPM maximum flow rate at 60 PSI. EPA WaterSense approved. CAL Green compliant. ADA compliant. Limited lifetime warranty.

| STOCK# | PACK | CASE | DESCRIPTION | MFR# | UPC# |
|--------|------|--------|-------------|----------|--------------|
| 062564 | 1 | CHROME | | 394-4-CP | 087206793103 |



Kohler® Forté®

Ceramic disc cartridge. 3-Hole installation. Adjustable center-to-center distance between handle installation holes (8"-16"). Metal sculpted lever handles. Includes metal pop-up assembly. 1.2 GPM maximum flow rate at 60 PSI. EPA WaterSense approved. CAL Green compliant. ADA compliant. Limited lifetime warranty.

| STOCK# | PACK | CASE | DESCRIPTION | MFR# | UPC# |
|--------|------|--------|-------------|-------------|--------------|
| 062562 | 1 | CHROME | | K10272-4-CP | 087206817755 |



[▲] For **Proposition 65** warnings please refer to page 25 at the end of this section.

All Products Used for Potable Water are:



Widespread (Continued)



Peerless® Westchester®

Maximum 1.0 gpm @ 60 psi. 3.8 L/min @ 414 kPa. Widespread - 6" (152mm)to 16" (406mm) centers. 1/4 turn handle stops, 1/2"-14 NPSM adapters. Ceramic cartridge. Red/Blue indicator markings. Model have drain with pop-up type fitting with plated flange and stopper.

| STOCK# | PACK | CASE | DESCRIPTION | MFR# | UPC# |
|--------|------|------|----------------|------------|--------------|
| 062456 | 1 | 3 | CHROME | P3523LF | 034449883184 |
| 062457 | 1 | 3 | BRUSHED NUCKEL | P3523LF-BN | 034449882699 |



Pfister® Arterra™

Ceramic disc cartridges. 3-hole installation. Adjustable center-to-center distance between handle installation holes (8"-14"). Includes metal pop-up assembly. 1.2 GPM maximum flow rate at 60 PSI. EPA WaterSense approved. CAL Green compliant. ADA Compliant. Lifetime warranty.

| STOCK# | PACK | CASE | | DESCRIPTION | MFR# | UPC# |
|--------|------|------|--------|-------------|-----------|--------------|
| 060015 | 1 | 3 | CHROME | | LG49-DE0D | 038877609002 |



Pfister® Pfirst Series™

Ceramic disc cartridges. 3-hole installation. Adjustable center-to-center distance between handle installation holes (8"-15"). Includes metal pop-up assembly. 1.2 GPM maximum flow rate at 60 PSI. EPA WaterSense approved. CAL Green compliant. ADA Compliant. Lifetime warranty.

| STOCK# | PACK | CASE | DESCRIPTION | MFR# | UPC# |
|--------|------|------|----------------|------------|--------------|
| 060089 | 1 | 3 | CHROME | LG149-6100 | 038877607671 |
| 060154 | 1 | 3 | BRUSHED NICKEL | LG149-610K | 038877607688 |



Pfister® Arlington

Ceramic disc cartridges. 3-hole installation. Adjustable center-to-center distance between handle installation holes (8"-15"). Metal lever handles. Insluces push & seal pop-up. 1.2 GPM maximum flow rate at 60 PSI. EPA WaterSense approved. CAL Green compliant. ADA Compliant. Lifetime warranty.

| STOCK# | PACK | CASE | | DESCRIPTION | MFR# | UPC# |
|--------|------|------|----------------|-------------|------------|--------------|
| 060092 | 1 | 2 | TUSCAN BRONZE | | LF049-ARYY | 038877604267 |
| 060093 | 1 | 2 | BRUSHED NICKEL | | LF049-ARKK | 038877605875 |



PROFLO® Alvord Series

Ceramic disc cartridges. Metal handles. With brass pop-up. Requires 3-hole sink with 8" on-center. Flow rate: 1.2 GPM at 60 psi. Meets ASME: A112.18.1 / CSA B125.1. ADA compliant. AB1953 certified. WaterSense certified cUPC/IAPMO listed.

| STOCK# | PACK | CASE | DESCRIPTION | MFR# | UPC# |
|--------|------|------|----------------|-------------|--------------|
| 060205 | 1 | 6 | CHROME | PFWSC6860CP | 781889299678 |
| 060202 | 1 | 6 | BRUSHED NICKEL | PFWSC6860BN | 781889299661 |



PROFLO® PFWSC5260 Series

Ceramic disc cartridges. 3-hole installation. 8" center-to-center. Metal lever handles. Includes brass pop-up assembly. 1.2 GPM maximum flow rate at 60 PSI. EPA WaterSense approved. CAL Green compliant. Limited

| cec vve | | | | | |
|---------|------|------|-------------------|--------------|--------------|
| STOCK# | PACK | CASE | DESCRIPTION | MFR# | UPC# |
| 060251 | 1 | 6 | CHROME | PFWSC5260CP | 781889300039 |
| 060252 | 1 | 6 | BRUSHED NICKEL | PFWSC5260BN | 781889300022 |
| 060253 | 1 | 6 | OIL RUBBED BRONZE | PFWSC5260ORB | 781889300046 |







Widespread (Continued)

PROFLO® Willett Series

Ceramic disc cartridges. Metal handles. With brass pop-up. Requires 3-hole sink with 8" on-center. Flow rate: 1.2 GPM at 60 PSI. meets ANSI: A112.18.1M. AB 1953. Meets ANSI:A112.18.1M. ADA Compliant. cUPC/IAPMO Listed. WaterSense Certified.

| STOCK# | PACK | CASE | DESCRIPTION | MFR# | UPC# |
|--------|------|------|----------------|-------------|--------------|
| 060203 | 1 | 6 | CHROME | PFWSC2860CP | 781889299418 |
| 060204 | 1 | 6 | BRUSHED NICKEL | PFWSC2860BN | 781889299401 |



Rohl® Acqui™

Quarter turn ceramic disc cartridges. 3-hole installation. Metal lever handles. 15-3/4" maximum spread distance. Metal lever handles. Fixed spout. Includes pop-up assembly. 1.2 GPM maximum flow rate at 60 PSI. EPA WaterSense approved. CAL Green compliant. ADA compliant. Limited lifetime warranty. No Warranty on Tuscan Brass Finish (TCB).

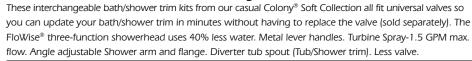
| STOCK# | PACK | CASE | DESCRIPTION | MFR# | UPC# |
|--------|------|--------------|-------------|-------------|--------------|
| 060981 | 1 | TUSCAN BRASS | | A1409LMTCB2 | 824438194731 |

Tub and Shower Faucets



Single Handle

American Standard® Colony® Soft Trim



| STOCK# | PACK | CASE | DESCRIPTION | MFR# | UPC# |
|--------|------|------|--------------------------|--------------|--------------|
| 060728 | 1 | | CHROME SHOWER ONLY TRIM | T675.507.002 | 012611417733 |
| 060733 | 1 | | CHROME TUB & SHOWER TRIM | T675.508.002 | 012611417757 |



American Standard® Rough-in Valves

Rough-in valve body for Colony®, Fluen®t, Tropic®, Dazzle®, Hampton®, Serin®, Berwick®, Town Square® and Times Square® valve trims.

| STOCK# | PACK | CASE | DESCRIPTION | MFR# | UPC# |
|--------|------|------|--------------------------------------|------|--------------|
| 060790 | 1 | | PRESSURE BALANCE ROUGHT-IN BODY ONLY | R111 | 012611567971 |



Rough-in valve body for ColonySoft®, Princeton®, Reliant 3®, Seva®, Copeland®, Moments®, Portsmouth®, Ceramix®, Green Tea®, Town Square®, Studio®, and Quentin® valve trims.

| STOCK# | PACK | CASE | DESCRIPTION | MFR# | UPC# |
|--------|------|------|--------------------------------------|------|--------------|
| 060791 | 1 | | PRESSURE BALANCE ROUGHT-IN BODY ONLY | R121 | 012611567919 |



Delta® Classic Monitor® 13 Series

Monitor pressure balance valve keeps water temperature within a safe +/-3 degrees F. helping to protect you from sudden changes in hot or cold water pressure. Complete unit includes trim and rough-in. Metal lever handle for ease of temperature control. 120° maximum handle rotation. 2.0 GPM at 60 psi. EPA WaterSense approved. CAL Green compliant. ADA compliant. Lifetime warranty.

| STOCK# | PACK | CASE | DESCRIPTION | MFR# | UPC# |
|--------|------|------|---------------------|------|--------------|
| 062574 | 1 | 3 | TRIM & VALVE CHROME | 1343 | 034449295192 |

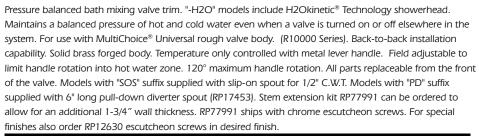
Elincoln PRODUCTS



Tub and Shower Faucets

Single Handle (Continued)

Delta® Classic Series TrimMonitor® 13 Series



| STOCK# | PACK | CASE | DESCRIPTION | MFR# | UPC# |
|--------|------|------|------------------|---------|--------------|
| 062573 | 1 | | TRIM ONLY CHROME | DT13420 | 034449518567 |



Delta® Lahara® Monitor® 17 Series

Monitor pressure balance valve keeps water temperature within a safe +/-3 degrees F. helping to protect you from sudden changes in hot or cold water pressure. With double lever handle. Complete unit includes trim and rough-in. 2.0 GPM at 80 psi. EPA WaterSense approved. CAL Green compliant. ADA compliant. Lifetime warranty.

| STOCK# | PACK | CASE | DESCRIPTION | MFR# | UPC# |
|--------|------|------|---------------------|--------|--------------|
| 062578 | 1 | 3 | TRIM & VALVE CHROME | 174938 | 034449590846 |



Grohe® Groflex Tub/Shower Rough-in Valve

Inlets and outlets 1/2". Fixing points for front and back wall. Leakproof housing. Integrated service stops. Flushing plug. Removable protection cover with installation information. For use with the GrohFlex Bathroom Solution Kits (sold separately): Pressure Balance Valves and Thermostats. Single Function, Dual Function or Custom Shower.

| STOCK# | PACK | CASE | DESCRIPTION | MFR# | UPC# |
|--------|------|------|------------------------|----------|--------------|
| 061050 | 1 | | UNIVERSAL ROUGH-IN KIT | 35026000 | 400517689178 |



Kohler® Alteo

3-Hole installation. Raincan showerhead, Invigorating spray helps relieve tension. Trim Only, Valve Not Included. 2.0 GPM at 60 psi. EPA WaterSense approved. CAL Green compliant. ADA compliant. Lifetime warranty.

| STOCK# | PACK | CASE | DESCRIPTION | MFR# | UPC# |
|--------|------|------|--------------------------|----------------|--------------|
| 062592 | 1 | 3 | TRIM ONLY CHROME | KTS45104-4E-CP | 885642360145 |
| 062594 | 1 | 3 | TRIM ONLY BRUSHED NICKEL | KTS45104-4E-BN | 885612360151 |



Kohler® Alteo®

Includes face plate with handle, bath spout, shower arm and flange. Single handle controls both on/off activation and temperature setting. Supplied with ADA compliant metal lever handle. Includes diverter bath spout with combination 1/2" NPT or slip fit connection. For use with any KOHLER showerhead. Complements the Alteo® faucet and accessory collections.

| STOCK# | PACK | CASE | DESCRIPTION | R# | UPC# | |
|--------|------|------|--|-----------|-------------|----|
| 062596 | 1 | 3 | TRIM ONLY W/O SHOWERHEAD CHROME TLS451 | 04-4-CP | 88561236016 | 8 |
| 062597 | 1 | 3 | TRIM ONLY W/O SHOWERHEAD BRUSHED NICKELTLS4! | 5104-4-BN | 88561236017 | '5 |



Kohler[®] Rite-Temp[®]

Valve body, pressure balance cartridge, rough-in quide and mud quard 1/2" Universal NPT & direct sweat inlets and outlets. 5.0 GPM maximum flow rate.

| STOCK# | PACK | CASE | DESCRIPTION | MFR# | UPC# |
|--------|------|------|---------------------|------------|--------------|
| 061033 | 1 | 12 | ROUGH-IN VALVE ONLY | K8304-K-NA | 885612369192 |



All Products Used for Potable Water are:



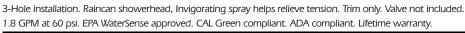
Tub and Shower Faucets



Single Handle (Continued)

Pfister® Pfirst Series®







| STOCK# | PACK | CASE | DESCRIPTION | MFR# | UPC# |
|--------|------|------|----------------------------|-----------|--------------|
| 060283 | 1 | 3 | CHROME - TRIM ONLY | LG89-0300 | 038877631102 |
| 060284 | 1 | 3 | BRUSHED NICKEL - TRIM ONLY | LG89-030K | 038877631119 |

Single Control Ceramic Disc Valve with integral stops. Valve body only, works for above trim kits. Dual $\frac{1}{2}$ " I.P. or $\frac{1}{2}$ " copper sweat connections.

| STOCK# | PACK | CASE | DESCRIPTION | MFR# | UPC# |
|--------|------|------|---------------------------|----------|--------------|
| 060099 | 1 | 3 | VALVE BODY ONLY FOR ABOVE | 0X8-310A | 038877436561 |

2 & 3 Handles



Pfister® Verve Series - Two Handle

Ceramic disc cartridges. 4-Hole installation. Includes metal knob handles, flanges, decorative shower, showerhead and tub diverter spout. Showerhead settings: Massage, Mist, Rain, Soft. 1.8 GPM. EPA WaterSense approved. CAL Green compliant. Lifetime warranty.

| STOCK# | PACK | CASE | | DESCRIPTION | MFR# | UPC# |
|--------|------|------|--------|-------------|-----------|--------------|
| 060194 | 1 | 4 | CHROME | | LG03-6110 | 038877632345 |



Pfister® Verve Series - Three Handle

Ceramic disc cartridges. 5-Hole installation. Includes metal knob handles, flanges, showerhead, 5" IP threaded non-diverting tub spout. Showerhead settings: Massage, Mist, Rain, Soft. 2.0 GPM. EPA WaterSense approved. CAL Green compliant. Lifetime warranty.

| STOCK# | PACK | CASE | DESCRIPTION | MFR# | UPC# |
|--------|------|------|---------------------|----------|--------------|
| 060190 | 1 | 4 | TRIM & VALVE CHROME | G01-1110 | 038877613177 |







653

Proposition 65 Warnings

Below is a listing of all items that come with a Proposition 65 Warning. All eligible items are In numerical order.

| STOCK# | WARNING | CHEMICAL |
|--------|--|--|
| 060980 | Warning: Cancer and Reproductive Harm-www.p65warnings.ca.gov | Lead |
| 060983 | Warning: Cancer and Reproductive Harm-www.p65warnings.ca.gov | Lead |
| 061002 | Warning: Cancer and Reproductive Harm-www.p65warnings.ca.gov | Lead and lead compounds, Chromium (hexavalent compounds) |
| 062578 | Warning: Cancer and Reproductive Harm-www.p65warnings.ca.gov | Lead |
| 063300 | Warning: Cancer and Reproductive Harm-www.p65warnings.ca.gov | Lead |
| 063308 | Warning: Cancer and Reproductive Harm-www.p65warnings.ca.gov | Lead |
| 068020 | Warning: Cancer and Reproductive Harm-www.p65warnings.ca.gov | Lead |
| 068027 | Warning: Cancer and Reproductive Harm-www.p65warnings.ca.gov | Lead |
| 068030 | Warning: Cancer and Reproductive Harm-www.p65warnings.ca.gov | Lead |
| 068055 | Warning: Cancer and Reproductive Harm-www.p65warnings.ca.gov | Lead |
| 068058 | Warning: Cancer and Reproductive Harm-www.p65warnings.ca.gov | Lead |
| 068077 | Warning: Cancer and Reproductive Harm-www.p65warnings.ca.gov | Lead |
| 068090 | Warning: Cancer and Reproductive Harm-www.p65warnings.ca.gov | Lead |
| 068100 | Warning: Cancer and Reproductive Harm-www.p65warnings.ca.gov | Lead |
| 068230 | Warning: Cancer and Reproductive Harm-www.p65warnings.ca.gov | Lead |
| 068235 | Warning: Cancer and Reproductive Harm-www.p65warnings.ca.gov | Lead |
| 068250 | Warning: Cancer and Reproductive Harm-www.p65warnings.ca.gov | Lead |
| 068260 | Warning: Cancer and Reproductive Harm-www.p65warnings.ca.gov | Lead |
| 068267 | Warning: Cancer and Reproductive Harm-www.p65warnings.ca.gov | Lead |
| 068315 | Warning: Cancer and Reproductive Harm-www.p65warnings.ca.gov | Lead |
| 068505 | Warning: Cancer and Reproductive Harm-www.p65warnings.ca.gov | Lead |
| | | |

