

SECTION 11



K2714-8-0 885612001740

# Vitreous China Lavatories Drop-In

# American Standard® Aqualyn™

Self-rimming, high-gloss, stain-resistant lavatory. Oval design with tapered edges. ADA compliant. One-Year limited warranty.



STOCK#	PACK	CASE	DESCRIPTION	MFR#	UPC#
021010	1		20" X 17" 3-HOLE 4" CC WHITE	0476.028.020	033056025222
021011	1		20" X 17" 3-HOLE 8" CC WHITE	0475.020.020	033056024744

## American Standard® Rondalyn™

Self-rimming, high-gloss, stain-resistant lavatory. European-styled round with interior oval bowl. ADA compliant. One-Year limited warranty.

STOCK#	PACK CASE	DESCRIPTION	MFR#	UPC#
021000	1	19" 3-HOLE 4" CC WHITE	0491.019.020	033056022306

### American Standard® Studio™

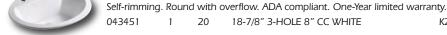
Self-rimming, high-gloss, stain-resistant lavatory. Rectangular design. ADA compliant. One-Year limited warranty.



## Kohler® Bryant

Self-rimming. Oval with overflow. ADA compliant. One-Year limited warranty.

STOCK#	PACK	CASE	DESCRIPTION	MFR#	UPC#
043483	1	1	20" X 16" SINGLE-HOLE WHITE	K2699-1-0	885612000910
043484	1	1	20" X 16" 3-HOLE 4" CC WHITE	K2699-4-0	885612000989



### Kohler® Memoirs® Stately

Self-rimming. Rectangle with overflow. ADA compliant. One-Year limited warranty.

STOCK#	PACK CASE	DESCRIPTION	MFR#	UPC#
043465	1	23" X 18" SINGLE-HOLE WHITE	K2337-1-0	650531277886

# Kohler® Pennington®

Self-rimming. Oval with overflow. ADA compliant. One-Year limited warranty.

		_			-	
ı	STOCK#	PACK	CASE	DESCRIPTION	MFR#	UPC#
۰	044474	1		20" X 17" 3-HOLE 8" CC WHITE	K2196-8-0	040688055411

#### Kohler® Portrait®

Self-rimming. With overflow. ADA compliant. One-Year limited warranty.

STOCK#	PACK	CASE	DESCRIPTION	MFR#	UPC#
043440	1		22" X 19" 3-HOLE 4" CC WHITE	K2189-4-0	040688127002
043441	1		22" X 19" 3-HOLE 8" CC WHITE	K2189-8-0	040688126838

#### PROFLO® Rockaway

Self rimming lavatory. Oval with concealed front overflow drain. Can be mounted for ADA Installation. One-Year limited warranty.

	Offic real in	THICCH VV	arrarity.			
3	STOCK#	PACK	CASE	DESCRIPTION	MFR#	UPC#
	020450	1	45	20" X 17" 3-HOLE 4" CC WHITE	PF20174WH	781889074619
	020550	1		20" X 17" 3-HOLE 4" CC BISCUIT	PF20174BS	781889109731
	020451	1	45	20" X 17" 3-HOLE 8" CC WHITE	PF20178WH	781889074626





# Vitreous China Lavatories Drop-In and Undermount

# PROFLO® Rockaway (Continued)

Self rimming lavatory. Round with concealed front overflow drain. Can be mounted for ADA Installation.

One-Year limited warranty.



	_			
PACK	CASE	DESCRIPTION	MFR#	UPC#
1	28	19" SINGLE-HOLE WHITE	PF191RWH	781889109694
1	30	19" 3-HOLE 4" CC WHITE	PF194RWH	781889074596
1		19" 3-HOLE 4" CC BISCUIT	PF194RBS	781889109700
1	30	19" 3-HOLE 8" CC WHITE	PF198RWH	781889074602
	1	1 30	1 28 19" SINGLE-HOLE WHITE 1 30 19" 3-HOLE 4" CC WHITE 1 19" 3-HOLE 4" CC BISCUIT	1       28       19" SINGLE-HOLE WHITE       PF191RWH         1       30       19" 3-HOLE 4" CC WHITE       PF194RWH         1       19" 3-HOLE 4" CC BISCUIT       PF194RBS

# **Undermount**



## American Standard® Ovalyn™

High gloss, stain resistant. Unglazed rim. Oval with front overflow. Supplied with mounting kit and template. One-Year limited warranty. ADA compliant.

STOCK#	PACK	CASE	DESCRIPTION	MFR#	UPC#
021012	1		19-1/4" X 16-1/4" WHITE	0496.221.020	033056558324



#### American Standard® Studio®

High gloss, stain resistant. Unglazed rim. Rectangular with front overflow. Supplied with mounting kit and template. ADA compliant. One-Year limited warranty.

STOCK#	PACK	CASE	DESCRIPTION	MFR#	UPC#
021020	1		21-1/4" X 15-1/4" WHITE	0614.000.020	033056565506



### Kohler® Caxton®

Unglazed Underside. Oval with front overflow. Includes clamp assembly. ADA compliant. One-Year limited warranty.

STOCK#	PACK	CASE	DESCRIPTION	MFR#	UPC#
043460	1	30	17" X 14" WHITE - OVAL	K2210-0	040688056111
043485	1	1	20-5/16" X 15-3/4" WHITE - RECTANGLE	K20000-0	885612556028

#### Kohler® Ladena®

Unglazed Underside. Rectangle with front overflow. Includes clamp assembly. ADA compliant. One-Year limited warranty.





#### PROFLO® Comstock

Oval with concealed front overflow. Flattened back rim for easier installation. Can be mounted for ADA Installation. One-Year limited warranty.

STOCK#	PACK	CASE	DESCRIPTION	I MFR#	UPC#
020460	1	30	17" X 14" WHITE	PF1714UAWH	781889244128



### **PROFLO® Norris**

Rectangle with front overflow. Mounting clips included. Can be mounted for ADA Installation. One-Year limited warranty.

STOCK#	PACK	CASE		DESCRIPTION	MFR#	UPC#
020459	1		18" X 12" WHIT	E	PF1812UWH	781889282205



#### PROFLO® Stedman

Rectangle with front overflow. Mounting clips included. Can be mounted for ADA Installation. One-Year limited warranty.

STOCK#	PACK	CASE		DESCRIPTION	MFR#	UPC#
020487	1	30	17" X 13" WHITE		PF1713UWH	781889300923

# **Elincoln**'PRODUCTS

# Vitreous China Lavatories Wall Mount and Pedestal



# American Standard® Declyn™

Rectangle with rear overflow. Soap depression and splash-back design . Mounting Hardware Included. ADA compliant. One-Year limited warranty.

STOCK#	PACK	CASE	DESCRIPTION	MFR#	UPC#
021032	1		19" X 17" 3-HOLE 4" CC WHITE	0321.026.020	033056042304

## American Standard® Lucerne™

Front overflow. With a D shaped bowl. Self-draining deck area with contoured back and side splash shields Mounting hardware included. ADA compliant. One-Year limited warranty.

STOCK#	PACK	CASE	DESCRIPTION	MFR#	UPC#
021030	1		20" X 18" 3-HOLE 4" CC WHITE	0355.012.020	033056043998
021031	1		20" X 18" 3-HOLE 8" CC WHITE	0356.015.020	033056044018



### PROFLO® Wall Hung

Anti-splash rim. Rectangle with concealed front overflow. Wall mount bracket included. ADA compliant. One-Year limited warranty.

STOCK#	PACK	CASE	DESCRIPTION	MFR#	UPC#
020466	1	20	19" X 17" 3-HOLE 4" CC WHITE	PF5414WH	781889167915

# PROFLO® Wall Hung

High back splash. Rectangle with concealed front overflow. Concealed arm carrier connection. Wall mount bracket included. ADA compliant. One-Year limited warranty.

STOCK#	PACK	CASE	DESCRIPTION	MFR#	UPC#
020467	1	16	20" X 18" 3-HOLE 4" CC WHITE	PF5514WH	781889167922
020468	1	20	20" X 18" 3-HOLE 8" CC WHITE	PF5518WH	781889167939

# **Pedestal**



#### Kohler® Wellworth®

Generous deep basin. Oval with overflow. One-Year limited warranty.

STOCK#	PACK CASE	DESCRIPTION	MFR#	UPC#
043407	1	22" X 18" 3-HOLE 8" CC BASIN WHITE	K2296-8-0	087206331077
043400	1	PEDESTAL ONLY WHITE	K2019-0	040688616360

### PROFLO® Alder Creek

Pedestal conceals all plumbing. Integral self-draining faucet deck. High gloss and stain resistant surface. Mounting bracket included. One-Year limited warranty.

STOCK#	PACK	CASE	DESCRIPTION	MFR#	UPC#
020480	1	8	25" X 20" 3-HOLE 4" CC BASIN WHITE	PF14104WH	781889064962
020481	1		25" X 20" 3-HOLE 8" CC BASIN WHITE	PF14108WH	781889051528
020482	1		PEDESTAL FOR 14104 & 14108 WHITE	PF1011WH	781889051566



## PROFLO® Lisbon Valley

Pedestal conceals all plumbing. Integral self-draining faucet deck. High gloss and stain resistant surface. Mounting bracket included. One-Year limited warranty.

STOCK#	PACK	CASE	DESCRIPTION	MFR#	UPC#
020470	1	16	24" X 20" 3-HOLE 4" CC BASIN WHITE	PF4004WH	781889160060
020475	1	20	24" X 20" 3-HOLE 8" CC BASIN WHITE	PF4008WH	781889160084
020469	1		20" X 18" 3 HOLE 4" CC BASIN WHITE	PF5004WH	781889160077
020471	1	36	PEDESTAL FOR 4004, 4008 & 5004 WHITE	PF1045WH	781889160015

# Vitreous China **Lavatories - Pedestal**



#### PROFLO® Willow Creek

Pedestal conceals all plumbing. Integral self-draining faucet deck. Twin soap depressions. High gloss and stain resistant surface. Mounting bracket included. One-Year limited warranty.

STOCK#	PACK	CASE	DESCRIPTION	MFR#	UPC#
020483	1		19" X 17" 3-HOLE 4" CC BASIN WHITE	PF1131WHP	781889007365
020484	1		PEDESTAL FOR 1131 WHITE	PF1103WH	781889007372

# **Porcelain Enameled Steel Lavatories • Drop-In**



#### PROFLO® Getchell Series

Self-rimming lavatory. Concealed front overflow drain. Can be mounted for ADA Installation.

One-Year limited warranty.

STOCK#	PACK	CASE	DESCRIPTION	MFR#	UPC#
020452	1	72	20" X 17" OVAL 3-HOLE 4" CC WHITE	PFS20174WH	781889204986
020457	1	72	19" ROUND 3-HOLE 4" CC WHITE	PFS194RWH	781889204955



#### Kohler® Tahoe®

Self-rimming. Rectangle with overflow ferrule. ADA compliant. Lifetime limited warranty

STOCK#	PACK CASE	DESCRIPTION	MFR#	UPC#
043490	1	21" X 19" 3-HOLE 4" CC WHITE	K2895-4-0	040688619934

# **Fireclay Lavatories Pedestal**



#### Kohler® Memoirs® Classic

Ceramic fireclay construction takes a shine easily, resists scratching and fading. Rectangle with overflow. One-Year limited warranty.

STOCK#	PACK	CASE	DESCRIPTION	MFR#	UPC#
043405	1		24" X 20" 3-HOLE 4" CC BASIN WHITE	K2239-4-0	040688676227
043406	1		24" X 20" 3-HOLE 8" CC BASIN WHITE	K2239-8-0	040688676388
043401	1		PEDESTAL ONLY WHITE	K2267-0	040688675763

# Stainless Steel Kitchen Sinks **Drop-In**



# Elkay® Celebrity® - Single Bowl

STOCK#	PACK CAS	SE DESCRIPTION	MFR#	UPC#
Bowl size:	21" x 15-3	/4" x 7". Minimum cabinet size 30".		
020950	1	25" x 21-1/4" X 7" 3-HOLE 20 GAUGE	CR25214	094902003825
Bowl size:	28" x 15-3	/4" x 7". Minimum cabinet size 36".		
020951	1	33" X 22" X 7" 4-HOLE 20 GAUGE	CRS33224	094902003627

**Lincoln** PRODUCTS

# Stainless Steel Kitchen Sinks **Drop-In** (Continued)



#### Elkay® Dayton® - Bar Sink

Self Rimming. 300 series stainless steel with a satin finish. Fully undercoated to dampen sound and prevent condensation. Minimum cabinet size: 18". ADA compliant. Limited lifetime warranty.

STOCK#	PACK CA	ASE DESCRIPTION	MFR#	UPC#
020980	1	15" X 15" X 5-3/16" 2-HOLE 23 GAUGE	D115152	094902008349



Self Rimming. Formed of nickel bearing stainless steel. Fully undercoated to dampen sound and prevent condensation. Limited lifetime warranty.

STOCK#	PACK	CASE	DESCRIPTION	MFR#	UPC#
020981	1		17' X 19" X 6-1/8" 2-HOLE 22 GAUGE	D117192	094902008417
020982	1		25" X 21-1/4" X 6-9/16" 3-HOLE 22 GAUGE	D125213	094902008509

## Elkay® Dayton® - Double Bowl

Self Rimming. Formed of nickel bearing stainless steel. Fully undercoated to dampen sound and prevent condensation. Limited lifetime warranty.

STOCK#	PACK	CASE	DESCRIPTION	MFR#	UPC#			
Bowls size:	14" x	15-3/4" X	6-3/8". Minimum cabinet size: 36". ADA con	npliant.				
020983	1		33" X 21-1/4" X 6-9/16" 3-HOLE 22 GAUGE	D233213	094902008714			
Bowl size la	rge: 1	4" x 15-3	/4" X 8" . Bowl size small: 13-1/2" x 18" X 8".	. Minimum ca	abinet size: 36".			
020984	1		33" X 22" X 8-3/16" 3-HOLE 18 GAUGE	DXR250R3	094902365893			
020987	1		33" X 22" X 8-3/16" 4-HOLE 18 GAUGE	DXR250R4	094902365909			
Bowls size: 14" X 15-3/4" X 8". Minimum cabinet size: 36".								
020989	1		33" X 22" X 8-3/16" 4-HOLE 18 GAUGE	DXR33224	094902008233			

#### PROFLO® Bealeton - Bar Sink

Self-rimming. Sink clips included for countertops up to 3/4" thick. Under spray coating and pads for sound deadening and insulation. Bowl Size: 12" x 10" x 5-1/2". Minimum cabinet size: 18". ADA compliant when installed to ADA guidelines. Limited lifetime warranty.

STOCK#	PACK	CASE	DESCRIPTION	MFR#	UPC#
020801	1	5	15" X 15" X 5-1/2" 2-HOLE 22 GAUGE	PFSR151562	781889292020

Self-rimming. Sink clips included for countertops up to 3/4" thick. Bowl size: 14" X 14" X 6-1/8". Under spray coating and pads for sound deadening and insulation. Minimum cabinet size 21". Limited lifetime warranty. 17" X 19" X 6-1/8" 2-HOLE 22 GAUGE PFSR171962 781889217863

## PROFLO® Bealeton - Single Bowl

Self-rimming. Sink clips included for countertops up to  $\frac{3}{4}$ " thick. Bowl size: 21-1/4" x 15-3/4" x 8-1/8". Under spray coating and pads for sound deadening and insulation. Minimum cabinet size 30". Limited lifetime warranty.

STOCK#	PACK	CASE	DESCRIPTION	MFR#	UPC#
020811	1	5	25" X 22" X 8" 4-HOLE 20 GAUGE	PFSR252284A	781889292006

Self-rimming. Sink clips included for countertops up to 3/4" thick. Bowl size: 29-7/16" x 16-1/4" x 8". Under spray coating and pads for sound deadening and insulation. Limited lifetime warranty.

020806 33" X 22" X 8" 4-HOLE 18 GAUGE PFSR1B332284 781889342404

Self-rimming. Sink clips included for countertops up to 3/4" thick. Bowl size 21-1/4" x 15-3/4", bowl depth 7-1/8". Drain diameter 3-1/2". Minimum cabinet size 30". Under spray coating and pads for sound deadening and insulation.

020821 25" X 22" X 7" 3-HOLE 20 GAUGE PFSR252273 781889244470 020823 25" X 22" X 7" 4-HOLE 20 GAUGE PFSR252274 781889244487



# Stainless Steel Kitchen Sinks Drop-In & Undermount



#### PROFLO® Bealeton - Double Bowl

Self-rimming. Sink clips included for countertops up to  $\frac{3}{4}$ " thick. Under spray coating and pads for sound deadening and insulation. Limited lifetime warranty.

STOCK	# PACK	CASE	DESCRIPTION	MFR#	UPC#
Bowls siz	ze: 14" x 1	5-3/4" x	6". Minimum cabinet size 30". ADA complia	nt when installed	to ADA guidelines.
020822	5	20	33" X 22" X 6" 4-HOLE 22 GAUGE	PFSR332264	781889244524

# **Undermount**



## Elkay® Dayton® - Single Bowl

Formed of nickel bearing stainless steel. Fully undercoated to dampen sound and prevent condensation. Bowl size:  $21" \times 15-3/4" \times 8"$ . Minimum cabinet size 27". Limited lifetime warranty.

STOCK#	PACK	CASE	DESCRIPTION	MFR#	UPC#
020985	1		23-1/2" X 18-1/4" X 8" 18 GAUGE	DXUH2115	094902404103



## American Standard® Portsmouth™ - Double Bowl

Offset double bowl kitchen sink. 9" and 7-1/2" bowl depths, left bowl size: 15-1/2" wide 18-1/2" front to back, 9" deep. Right bowl size: 12-3/4" wide 16-1/4" front to back 7-1/2" deep. Undermount installation, 36" cabinet required. Includes: (2) 9028000.075 waste fittings, 791676-100.0070A undermount sink clips, side and bottom sound deadening pads with undercoating, cutout template and instructions included. Limited lifetime warranty.

STOCK#	PACK CASE	DESCRIPTION	MFR#	UPC#
020903	1	31" X 20" X 9" 18 GAUGE	18CR.9322100S.075	791556100954



## Elkay® Crosstown - Single Bowl

Single bowl undermount sink. Bowl size:  $17" \times 9"$ . Polished satin finish. Rear Center drain placement, and sound quard.

STOCK#	PACK	CASE	DESCRIPTION	MFR#	UPC#
020956	1		19" X 19" X 9" 18 GAUGE	ECTRU17179T	094902109800



Single bowl undermount sink. Bowl size:  $30^{\circ} \times 17^{\circ} \times 9^{\circ}$ . Polished satin finish. Rear right drain placement, and sound quard.

STOCK#	PACK	CASE	DESCRIPTION	MFR#	UPC#
020957	1		32" X 19" X 9" 18 GAUGE	ECTRU30179RT	094902109886



## Elkay® Dayton® - Double Bowl

300 series stainless steel with a radiant satin finish. Fully undercoated to dampen sound and prevent condensation. Bowls size:  $14" \times 15-3/4" \times 8"$ . Minimum cabinet size 36". Limited lifetime warranty.

STOCK#	PACK	CASE	DESCRIPTION	MFR#	UPC#
020986	1		31-3/4" X 18-1/4" X 8" 18 GAUGE	DXUH3118	094902404110



## Elkay® Lustertone® - Double Bowl

304 nickel bearing stainless steel. Sound deadening. Lustrous highlighted satin finish. Bowls size:  $16" \times 13-1/2" \times 7-7/8"$ . Minimum cabinet size 36". Limited lifetime warranty.

STOCK#	PACK	CASE	DESCRIPTION	MFR#	UPC#
020954	1		30-3/4" x 18-1/2" x 7-7/8" 18 GAUGE	ELUH3118	094902270432

# Stainless Steel Kitchen Sinks Undermount & Dual Mount



#### PROFLO® Plomosa - Double Bowl

Type 301 nickel bearing stainless steel. Sound absorption pads and coating to minimize vibration and sound and increase durability. Limited lifetime warranty.

STOCK#	PACK	CASE	DESCRIPTION	MFR#	UPC#
<b>Bowl Size</b>	Large: 1	3-1/2"	x 18" x 10". Bowl Size Small: 14" x 15-3/4". x	8". Minimum	Cabinet Size: 36".
020782	12	16	31-3/4" X 20-1/2" x 10" 18 GAUGE	PFUC907	781889115442

# **Dual Mount**



## American Standard® Edgewater™ - Single Bowl

Single bowl 30-1/4" wide, 16-1/2" front to back, 9" deep bowl. Zero radius corners. Dual mount (top or under) installation. Single hole. Side and bottom sound pads with full spray insulation. Minimum cabinet size 36". Includes: 7434000.075 bottom grid, 9028000.075 waste fitting, 791637-100.0070A top mount sink clips & 791676-100.0070A under-mount sink clips.

STOCK#	PACK CASE	DESCRIPTION	MFR#	UPC#
020901	1	33" X 22" X 9" SINGLE-HOLE 18 GAUGE18S	B.9332211.075	791556101142



## American Standard® Pekoe™ - Single Bowl

Single bowl apron sink. 30" wide, 16-9/16" front to back, 9"deep Bowl. 10mm radius corners.

Undermount or flush mount installation, Features SoundSecure+™ Sound Pads, Features StoneLock™
Undercoating. 36" cabinet required. Includes: 7434000.075 bottom grid, 9028000.075 waste fitting, cutout template, installation instructions. Limited lifetime warranty.

STOCK#	PACK	CASE	DESCRIPTION	MFR#	UPC#
020902	1		33" X 22" X 9" 18 GAUGE	18SB.9332200A.075	791556107281



# Elkay® Crosstown® - Double Bowl

Design allows the sink to be installed as drop-in or undermount sink. Polished satin finish. Sound guard under coating. Slim rim. Bowls size: 14-3/4" x 16-3/4" x 9". Minimum cabinet size: 36". Includes (1) bottom sink grid. Undermount installation kit is not included. Limited lifetime warranty.

STOCK#	PACK	CASE	DESCRIPTION	MFR#	UPC#
020955	1		33" X 22" X 9" 4-HOLE 18 GAUGE	ECTSR33229BG4	094902017860



# Elkay® Dayton - Single Bowl

Dual mount sink. Bowl size: L: 24", W: 16" and H: 8". Elite Satin finish. Center drain placement, and bottom only pads.

STOCK#	PACK	CASE	DESCRIPTION	MFR#	UPC#
020988	1		27" X 22" X 8" 4-HOLE 18 GAUGE	DSESR127224	094902777290



## **PROFLO® Sault - Single Bowl**

Dual mount sink. Self-rimming sink clips included for countertops up to  $\frac{3}{4}$ " thick. Bowl size 21" x 16", bowl depth 9". Drain diameter 3-1/2". Under spray coating and pads for sound deadening and insulation. Limited lifetime warranty.

STOCK#	PACK	CASE	DESCRIPTION	MFR#	UPC#
020831	1		33" X 22" X 9" 4-HOLE 18 GAUGE	PFDM1B332294	781889345245



Dual mount single bowl. Self-rimming sink clips included for countertops up to  $\frac{3}{4}$ " thick. Overall size 25" x 22", Bowl size 28.7" x 16", Bowl depth 9", Drain diameter 3-1/2", Under spray coating and pads for sound deadening and insulation. Limited lifetime warranty.

STOCK#	PACK	CASE	DESCRIPTION	MFR#	UPC#
020830	1		25" X 22" X 9" 4-HOLE 18 GAUGE	PFDM1B252294	781889345214

# Stainless Steel Kitchen Sinks Dual Mount



#### **PROFLO® Sault - Double Bowl**

Self-rimming. Sink clips included for countertops up to  $^{3}4^{"}$  thick. Bowl size 28.7" x 16", bowl depth 9". Drain diameter 3-1/2", Under spray coating and pads for sound deadening and insulation. Limited lifetime warranty.

STOCK#	PACK	CASE	DESCRIPTION	MFR#	UPC#
020832	1		33" X 22" X 9" 3-HOLE 18 GAUGE	PFDM2B332293	781889345276

# Cast Iron Kitchen Sinks Drop-In



# Kohler® Cape Doty® - Single Bowl

Large single bowl. Crafted from enameled cast iron. 33-inch minimum base cabinet width. Bowl size: 29" X 15" X 9". Lifetime limited warranty.

STOCK#	PACK	CASE	DESCRIPTION	MFR#	UPC#
043480	1		33" X 22" X 9-5/8" 4-HOLE WHITE	K5863-4-0	087206999895



#### Kohler® Executive Chef™ - Double Bowl

The large/medium bowls allow you to keep clean and dirty dishes separate while offering plenty of room for oversize pots and pans. Large Bowl size: 16" X 19" X 9-3/4". Medium Bowl size: 12" X 17" X 7-3/4". 33" minimum base cabinet width. Lifetime limited warranty

STOCK#	PACK	CASE	DESCRIPTION	MFR#	UPC#
043482	1		33" X 22" 4-HOLE WHITE	K5932-4-0	040688096889



#### Kohler® Hartland® - Double Bowl

Two equal-sized basins with a graduated rim. Crafted from enameled cast iron, this sink resists chipping, cracking, or burning for years of beauty and reliable performance. Bowls size: 14-1/8" X 16-1/4" X 9". 36" minimum base cabinet width. Lifetime limited warranty

STOCK#	PACK	CASE	DESCRIPTION	MFR#	UPC#
043470	1		33" X 22" X 9" 4-HOLE WHITE	K5818-4-0	650531902405



## Kohler® Executive Chef™ Double Bowl

The large/medium bowls allow you to keep clean and dirty dishes separate while offering plenty of room for oversize pots and pans. Three oversized faucet holes with one oversized accessory hole to the right. Large Bowl: 16" X 19" X 9-3/4". Medium Bowl: 12" X 17" X 7-3/4". 36" minimum base cabinet width. Lifetime limited warranty.

STOCK#	PACK	CASE	DESCRIPTION	MFR#	UPC#
043481	1		33 X 22" 4-HOLE WHITE	K5931-4U-0	040688783178

**ELincoln**'PRODUCTS

# **Utility Sinks Floor Mounted**



#### PROFLO® Double Compartment

Made from a Sheet Molding Compound (SMC), a plastic composite made up of filler. Fire retardant, thickener and internal mold release, that have been mixed with liquid resin and a catalyst and molded under extreme heat and pressure to create a laundry tub with unparalleled strength. Floor-mounted units are equipped with white baked enamel steel angle legs with leveling devices. Knock-out holes provided for 4" and 8" center set faucet holes. Internal basin depth: 11-1/4".

STOCK#	PACK	CASE	DESCRIPTION	MFR#	UPC#
031010	1	10	40" X 24" DOUBLE WITH LEGS	PFLT4024	033056997406



### **PROFLO®** Single Compartment

Single compartment. Multi-purpose sink. Polypropylene construction with integral strainer. Equipped with white baked enamel steel angle legs with leveling devices. 8" center set holes are field drilled. Internal Basin Depth: 13-7/8".

STOCK#	PACK	CASE	DESCRIPTION	MFR#	UPC#
031011	1	20	20" X 24" 4-CC WITH LEGS	PFLT2024	033056997338



## Florestone® Single Compartment

Floor mounted sink. Includes four heavy duty molded legs and the hardware to attach legs to the sink, and drain plugs with hardware. Resistant to fading and abrasion. 1 ½" drain opening.

STOCK#	PACK CA	E DESCRIPTION	MFR#	UPC#
031050	1	23" X 23" WITH LEGS WHITE	FM1	671024106605



## Florestone® Double Compartment

Floor mounted sink. Includes four heavy duty molded legs and the hardware to attach legs to the sink, and drain plugs with hardware. Resistant to fading and abrasion.  $1\frac{1}{2}$  drain opening.

STOCK#	PACK	CASE	DESCRIPTION	MFR#	UPC#
031051	1		45-5/8" X 21-5/8" X 3-1/2" WITH LEGS WHITE	FMD	671024107305

# **Drop-In**



# Florestone® Single Compartment

Self-rimming unit. Resistant to fading and abrasion. 1-1/2" drain opening.

STOCK#	PACK	CASE	DESCRIPTION	MFR#	UPC#
031053	1		25" X 22" X 14" WHITE 1/BOX	FSR1WHPD	671024107701
031052	1	3	25" X 22" X 14" WHITE 3/BOX	FSR3WHPD	671024108302

# **Bath Tubs**



### American Standard® Princeton™

Americast® offers a durable alternative to cast iron and is 50% lighter in weight. Full slip-resistant surface. Integral lumbar support and beveled headrest. ADA compliant with seat installed at head end, Integral base. Integral apron. End drain outlet.

STOCK#	PACK	CASE	DESCRIPTION	MFR#	UPC#
041004	1		60"X 30" X 14" LEFT HAND DRAIN WHITE	2390.202.020	033056057391
041005	1		60"X 30" X 14" RIGHT HAND DRAIN WHITE	2391.202.020	033056057506

**ELincoln** PRODUCTS

# **Bath Tubs** and Surrounds



#### Kohler® Archer™

Enameled Cast Iron. Slotted overflow for maximum bathing depth. Integral tile flange. Integral lumbar support. Limited lifetime warranty.

STOCK#	PACK	CASE	DESCRIPTION	MFR#	UPC#
JI G CIL	.,		Distance in the second		OI C
046020	1		60" X 32" RIGHT HAND DRAIN WHITE	K1123-RA-0	650531508089
046022			60" X 32" LEFT HAND DRAIN WHITE	K1123-LA-0	650531507945



### PROFLO® Soaking Tub

Integral tile flange. Textured slip-resistant bottom. 35 gallon total capacity to overflow. 5-Year warranty.

STOCK#	PACK	CASE	DESCRIPTION	MFR#	UPC#
040200	1		60" X 30" RIGHT HAND DRAIN WHITE	PFS6030RSKWH	781889224618
040202	1		60" X 30" LEFT HAND DRAIN WHITE	PFS6030LSKWH	781889224601



Deep bathing area: 15". Made with solid Vikrell® material - no layers to chip, crack or peel - color molded throughout. Lightly textured swirl-gloss finish hides scratches from everyday use and very practical for larger families. Gently sloping backrest molded into bath.

STOCK#	PACK	CASE	DESCRIPTION	MFR#	UPC#
040300	5	10	60" X 30" LEFT HAND DRAIN WHITE 5 PACK	61041510-0	087206311468
040301	5	10	60" X 30" RIGHT HAND DRAIN WHITE 5 PAC	K61041520-0	087206311444



#### Sterling<sup>®</sup> Performa<sup>™</sup>

Designed with an 15" apron. Made from Solid Vikrell® material for strength, durability and lasting beauty. Durable high-gloss finish provides a smooth and shiny surface that is easy to clean. ADA adaptable when installed as per the requirements of the accessibility guidelines and section 607 bathtubs of the act. Conforms to ANSI Z124.1.2 and CSA B45.1 national consensus standards. ADA adaptable when installed as per the requirements of the accessibility guidelines and section 608 shower stalls of the act.



STOCK#	PACK	CASE	DESCRIPTION	MFR#	UPC#
040310	1		60"X 29" X 15" LEFT HAND DRAIN WHITE	71041110-0	087206307768
040311	1		60"X 29" X 15" RIGHT HAND DRAIN WHITE	71041120-0	087206307751



Extra deep bathing well for added comfort. Designed with an 18" apron. Made from Solid Vikrell® material for strength, durability and lasting beauty. Durable high-gloss finish provides a smooth and shiny surface that is easy to clean. Gently sloping bath with integral apron. Wainscot of 2" allows tile installation above bath deck. Conforms to ANSI Z124.1.2 and CSA B45.1 national consensus standards. ADA adaptable when installed as per the requirements of the accessibility guidelines and section 608 shower stalls of the act.



STOCK#	PACK	CASE	DESCRIPTION	MFR#	UPC#
040320	1	4	60" X 32" X 18" LEFT HAND DRAIN WHITE	71121110-0	087206987595
040321	1	4	60" X 32" X 18" RIGHT HAND DRAIN WHITE	71121120-0	087206987496

# Sterling Tub & Shower Surrounds



#### **ALL-PRO® Series**

Solid Vikrell®, Lightly textured swirl-gloss finish hides scratches from everyday use and very practical for larger families, Caulk is required in both vertical and horizontal wall seams to finish installation. Modular design allows it to be moved around corners and through doorways with ease. Convenient shelves and 18" towel bar.

STOCK#	PACK	CASE	DESCRIPTION	MFR#	UPC#
040302	1	10	60" X 30" x 73-1/2" COMPLETE WALL SET	WHITE6104410	0-0087206305009

**ELINCOLN'PRODUCTS** 

# Tub & Shower Surrounds and Shower Stall Walls



#### Performa<sup>™</sup> Series

Solid Vikrell® for material strength, durability and lasting beauty, it features a durable, smooth high-gloss finish. Pair with a Performa bath for a complete solution.

STOCK#	PACK	CASE	DESCRIPTION	MFR#	UPC#
040312	1		60" X 30" X 75-1/2" COMPLETE WALL SET	WHITE71044100-0	087206308543

#### **Ensemble<sup>™</sup> Series**

Made from Solid Vikrell® material for strength, durability and lasting beauty. Durable high-gloss finish provides a smooth and shiny surface that is easy to clean. Tongue-and-groove interlocking joints from a seamless appearance and simply installation. Modular design allows it to be moved around corners and through doorways with ease. Realistic tile look. Convenient shelving.

STOCK#	PACK	CASE	DESCRIPTION	MFR#	UPC#
040322	1		60" X 33" X 74" COMPLETE WALL SET WI	HITE 71124100-0	087206989100

#### Accord<sup>™</sup> Series

Made from Solid Vikrell® material for strength, durability and lasting beauty. High-gloss finish provides a smooth and shiny surface that is easy to clean. Geometric back-wall design adds visual interest while easy to clean (walls are required to complete the installation). Rounded interior space provides more room for the bather. Abundant and recessed storage reduces the visual clutter. Snap together installation and an audible click lets you know when the walls are properly installed. No caulking required in the seams.

STOCK#	PACK	CASE	DESCRIPTION	MFR#	UPC#
040330	1		60" X 36" X 76" COMPLETE WALL SET WH	ITE 71164100-0	650531827692

Made of solid Vikrell $^{\circ}$  material, the four piece modular shower design is easy to install, with caulkless seams and snap together walls.

STOCK#	PACK	CASE	DESCRIPTION MFR#	UPC#
040430	1		48" COMPETE WALL SET FOR 040420/72281100-0 WHITE	
			72284100-0	650531944924

48" shower wall set. Includes three nickel grab bars.

STOCK#	PACK	CASE	DESCRIPTION MFR#	UPC#
040431	1		48" COMPETE WALL SET FOR 040420/72281100-0 WHIT	E
			72284103-N-0	O 885612081216

# **Shower Stall Walls**



## Sterling® Shower Stall Walls

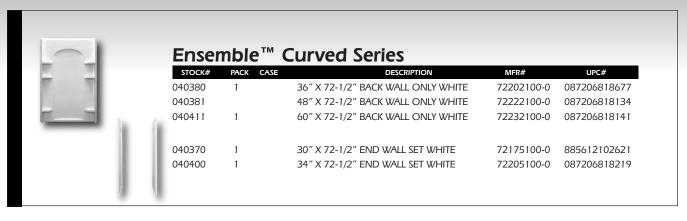
Made from Solid Vikrell® material for strength, durability and lasting beauty, walls are required to complete the installation, Rounded interior space provides more room for the bather. Abundant and recessed storage reduces the visual clutter, Snap together installation and an audible click lets you know when the walls are properly installed. No caulking required in the seams.

# **Ensemble™ Tile Shower Series**

STOCK#	PACK	CASE	DESCRIPTION	MFR#	UPC#
040332	1	36" X 72-1	1/2" BACK WALL ONLY WHITE	72102100-0	087206818172
040351	1	48" X 72-1	1/2" BACK WALL ONLY WHITE	72122100-0	087206818196
040361	1	60" X 72-1	1/2" BACK WALL ONLY WHITE	72132100-0	087206818202
040340	1	34" X 72-1	1/2" SHOWER END WALL SET WH	IITE72105100-0	087206818226

**ELincoln** PRODUCTS

# **Shower Stall Walls and Shower Floors**



# **Shower Floors**

### **PROFLO® Shower Floors**

Molded one-piece unit made of durable molded composite material. Non-porous surface is stain. Thermal and shock resistant. Integrally molded drain is complete with compression gasket and strainer simplifying installation process. Reinforced for added strength. Easy to clean - special cleaning chemicals not required. Slip-resistant surface.



STOCK#	PACK	CASE		DESCRIPTION	MFR#	UPC#
040020	1	10	36" X 36" WHITE		PFSB3636WH	033056997512
040022	1	10	48" X 34" WHITE		PFSB4834WH	033056997550
040024	1	10	54" X 34" WHITE		PFSB5434WH	033056997567
040026	1	10	60" X 34" WHITE		PFSB6034WH	033056997574

### Florestone® Saflor® Shower Bases

One piece, single threshold model for recessed installation. Features 1" flange on 3 sides. The Edge is a 4th Flange. Integral drain with Wedge-Lok® Seal.



STOCK#	PACK	CASE	DESCRIPTION	MFR#	UPC#
040050	1		60" X 34" WITH THE EDGE WHITE	F60341WH	671024057075
040051	1		36" X 36" WITH THE EDGE WHITE	F36361WH	671024101709
040052	1		32" X 32" WHITE	F32321WH	671024100207

# Sterling® Ensemble™ Shower Bases

Made from Solid Vikrell® material for strength, durability and lasting beauty. Durable high-gloss finish provides a smooth and shiny surface that is easy to clean. 4-1/2" threshold. Receptor install options include: Tile install, Ensemble™ tile wall surround and Ensemble™ curve wall surround. Limited 10-year consumer and 3-year commercial warrant. Conforms to ANSI Z124.1.2 and CSA B45.1 national consensus standards



STOCK#	PACK C	ASE DES	SCRIPTION MFR#	UPC#
040331	1	36" X 34" WHITE	72101100-0	087206818097
040350	1	48" X 34" WHITE	72121100-0	087206818257
040360	1	60" X 34" WHITE	72131100-0	087206818110

# Sterling® Accord® Seated Shower Receptors

It features a  $12^n$ -wide seat that can be positioned on the left or right side, or it can be removed. 3-1/2<sup>n</sup> threshold, Solid Vikrell® material. Durable high-gloss finish with molded-in textured floor. Center drain. Not suitable for tile-down applications. Compatible with Accord complete wall set (72284100).



STOCK#	PACK	CASE	DESCRIPTION	MFR#	UPC#
040420	1		48" X 36" WHITE	72281100-0	650531944849
040440			60" X 36" WHITE	72291100-0	650531944832

# **Grab Bars**

#### **PROFLO®**

1-1/2" Stainless steel grab bar with concealed flange, Bar - 18 gauge (.048) 304 stainless steel, Flange - 14 gauge 304 stainless steel, Screws -  $\#10 \times 2$ " self tapping stainless steel, Rated to 250 lb. test load.



33		3					
STOCK#	PACK	CASE		DESCRIPTION	MFR#	UPC#	
160012	4	20	12" - SATIN		PFGB12SF2	781889247082	
160018	1	20	18" - SATIN		PFGB18SF2	781889247129	
160024	1	20	24" - SATIN		PFGB24SF2	781889247143	
160030	1	12	30" - SATIN		PFGB30SF2	781889247167	
160036	1	12	36" - SATIN		PFGB36SF2	781889247204	
160048	1	12	48" - SATIN		PFGB48SF2	781889247235	

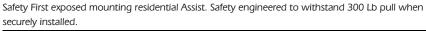
#### **Delta**®



7/8" Diameter exposed screw grab bar. Durable stainless-steel construction that can support up to 300 lb.

STOCK#	PACK	CASE		DESCRIPTION	MFR#	UPC#
167604	1	10	9" - CHROME		DF509PC	885785153765

#### Franklin Brass



STOCK#	PACK	CASE	DESCRIPTION	MFR#	UPC#
167606	1	5	16" X 7/8" - CHROME	S1F516PC	079171516023

# **Medicine Cabinets**

#### Kohler® Medicine Cabinets



Anodized aluminum construction with a durable rust-free and chip-free finish. Two adjustable tempered-glass shelves. Full-overlay mirrored door with beveled edges. Mirrored interior. Two-way adjustable hinges with 108-degree opening capability for easy cabinet access. Can be installed with left- or right-hand swing. Includes mounting hardware for surface or recessed installation. Includes side mirror kit for surface mount installation.

STOCK#	PACK	CASE	DESCRIPTION	MFR#	UPC#
061511	1		20" X 26" X 4-13/16"	KCB-CLC2026FS	723085300062
061512	1		15" X 26" X 4-13/16"	KCB-CLC1526FS	723085300024